

September 24, 2018

Stallings Town Hall 315 Stallings Road Stallings, NC 28104 704-821-8557 www.stallingsnc.org

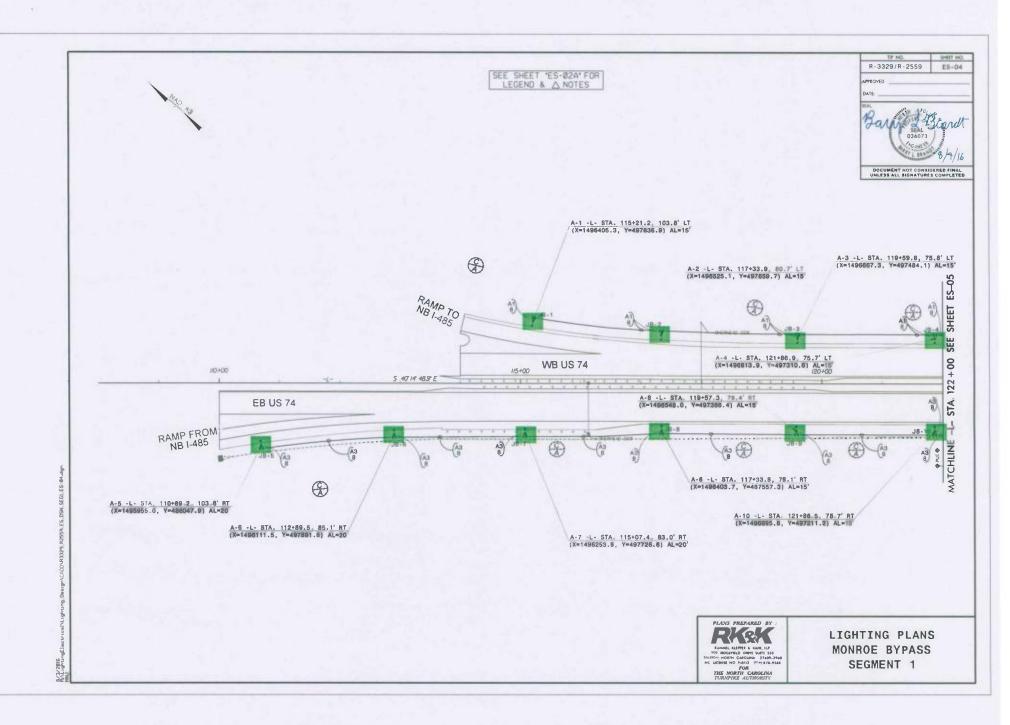
	Time	Item	Presenter	Action Requested/Next Step
	6:00 p.m.	Invocation Pledge of Allegiance Call the Meeting to Order	Wyatt Dunn, Mayor	NA
	6:05 p.m.	Public Comment	Wyatt Dunn, Mayor	NA
1.	6:20 p.m.	Agenda Approval	Wyatt Dunn, Mayor	 Approve agenda as written. (ADD, IF APPLICABLE: with changes as described by Mayar Dunn) Motion: I make the motion to: Approve the Agenda as presented; or Approve the Agenda with the following changes:
2.	6:25 p.m.	Confirm Mast Arm Painting Locations	Alex Sewell, Town Manager	Discussion and possible action
3.	6:35 p.m.	Union County Tax Settlement Report and Order of Collection	Alex Sewell, Town Manager	Accept the Tax Settlement Report and Approve the Order of Collection <i>Motion: I make the motion to</i> <i>accept the Union County 2018-18</i>
				Tax Settlement Report and approve the Order of Collection, Vann Harrell, Tax Administrator, Union County.
4.	6:40 p.m.	Annexation 51 – Funderburk Resolution to Investigate	Erinn Nichols, Dpty. Town Manager/Town Clerk	Approve resolution <i>Motion:</i> I make the motion to adopt the Resolution Directing the Clerk to Investigate Annexation 51 – Funderburk.
5.	6:45 p.m.	Storm Debris	Alex Sewell, Town Manager	Discussion and possible action
6.	6:50 p.m.	Closed Session Pursuant to NCGS 143.318- 11(a)(5)	Wyatt Dunn, Mayor	Motion: I make the motion to go into closed session pursuant to NCGS 318-11(a)(5).
7.	7:00 p.m.	Adjournment	NA	Motion: I make the motion to adjourn.

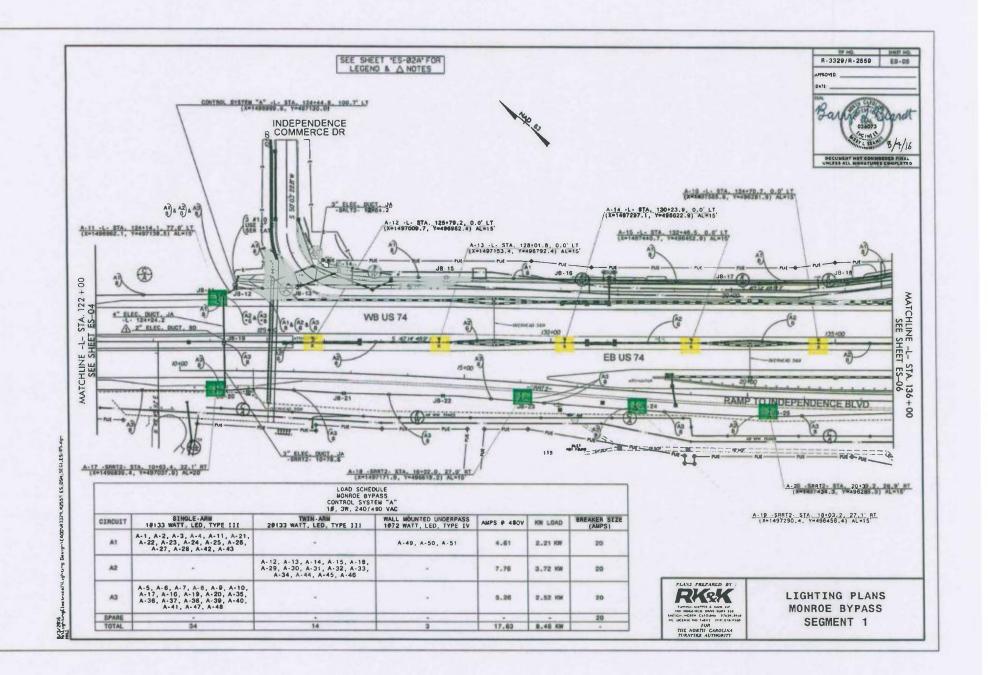


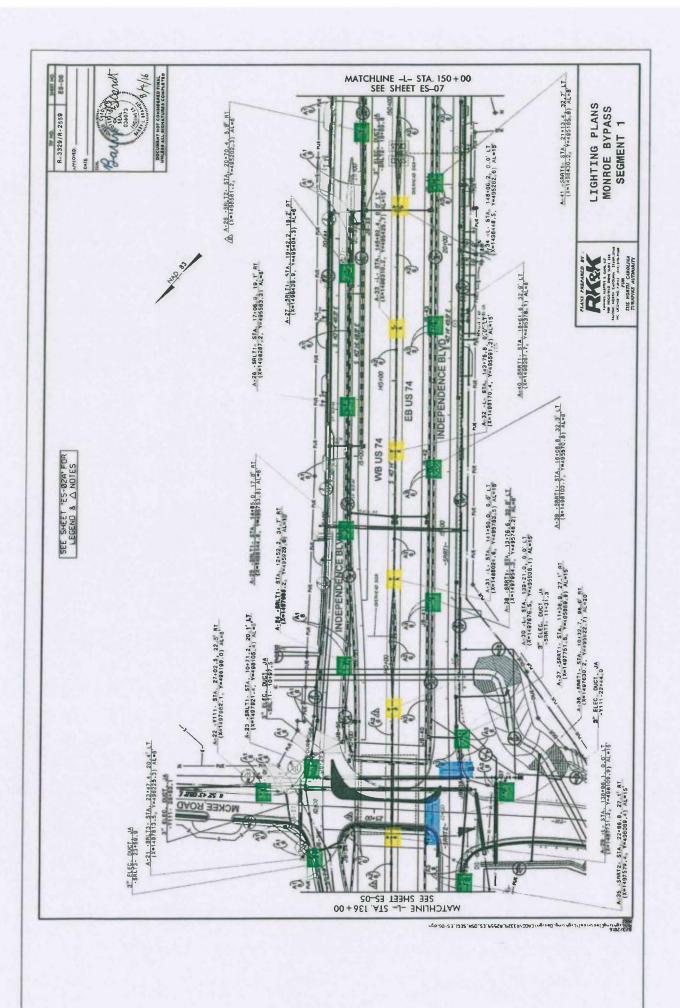
Memo

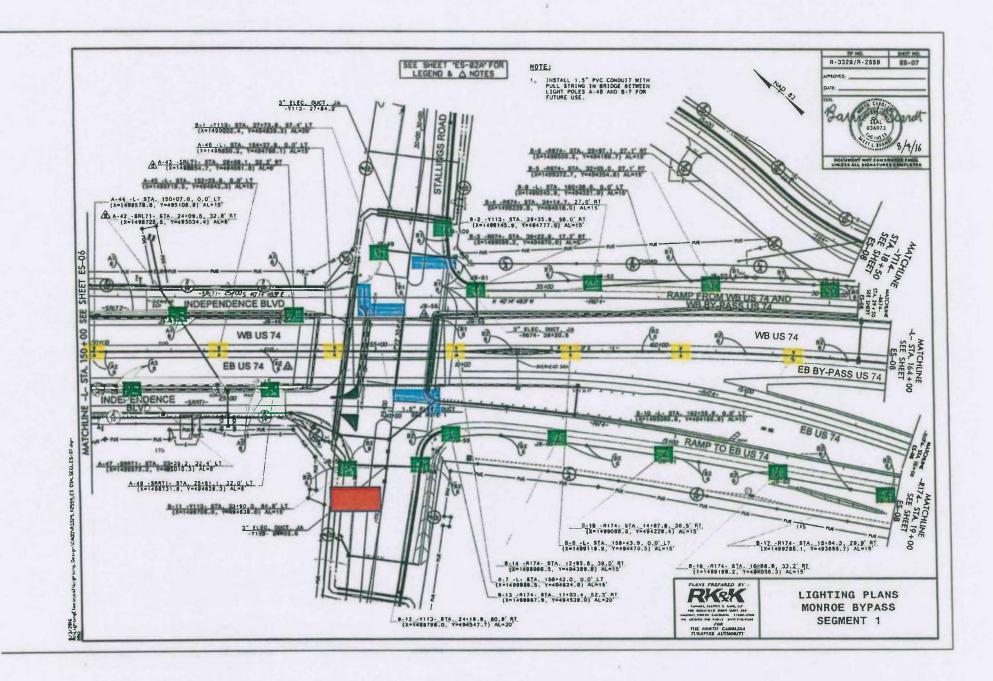
To:	Mayor and Town Council
From:	Christopher J. Easterly, P.E., Town Engineer
Date:	September 19, 2018
Re:	Monroe Expressway Painting Contract Infrastructure Affirmation

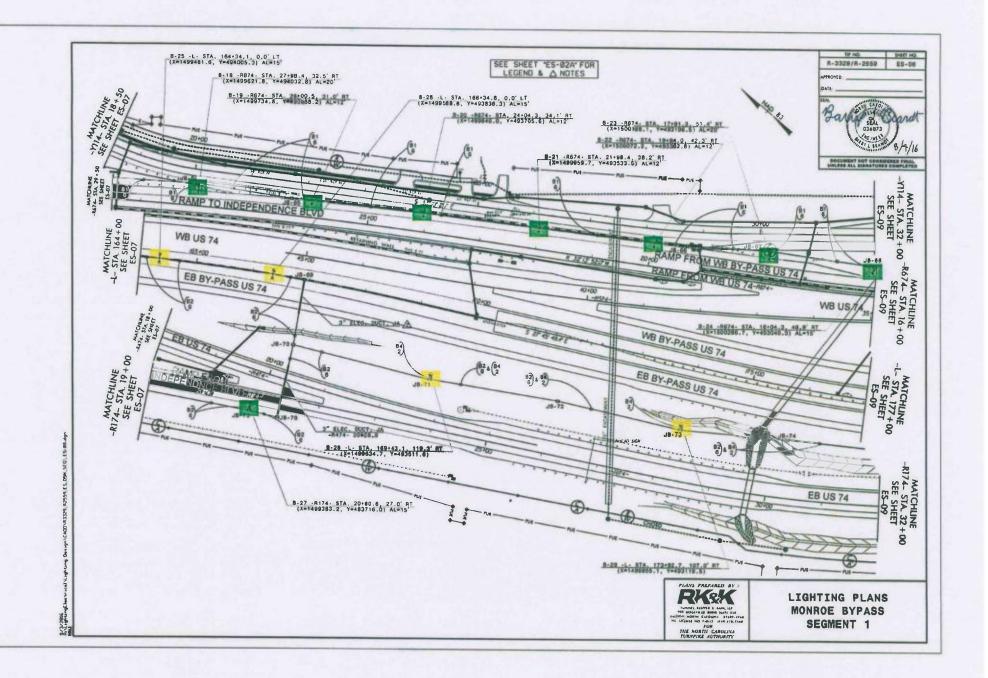
Prior to advertising the Monroe Expressway signal/lighting painting project manual, staff is seeking affirmation from Council of the infrastructure to be painted. The frontage road lighting, traffic signal poles/mast arms and pedestrian crossing signals have been identified for painting. The gantry and overhead sign infrastructure on the elevated portion of the Monroe Expressway are <u>not</u> included in this contract.

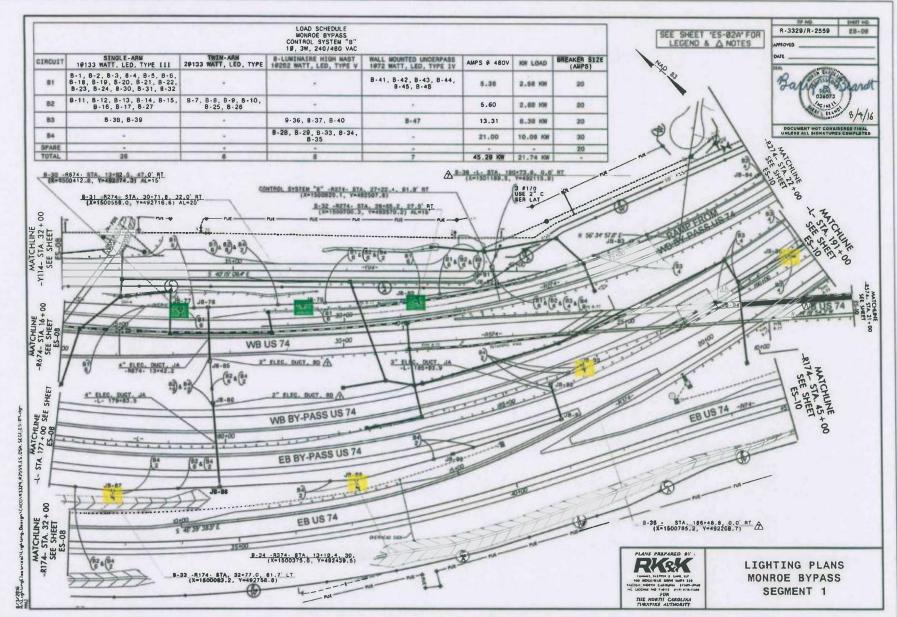


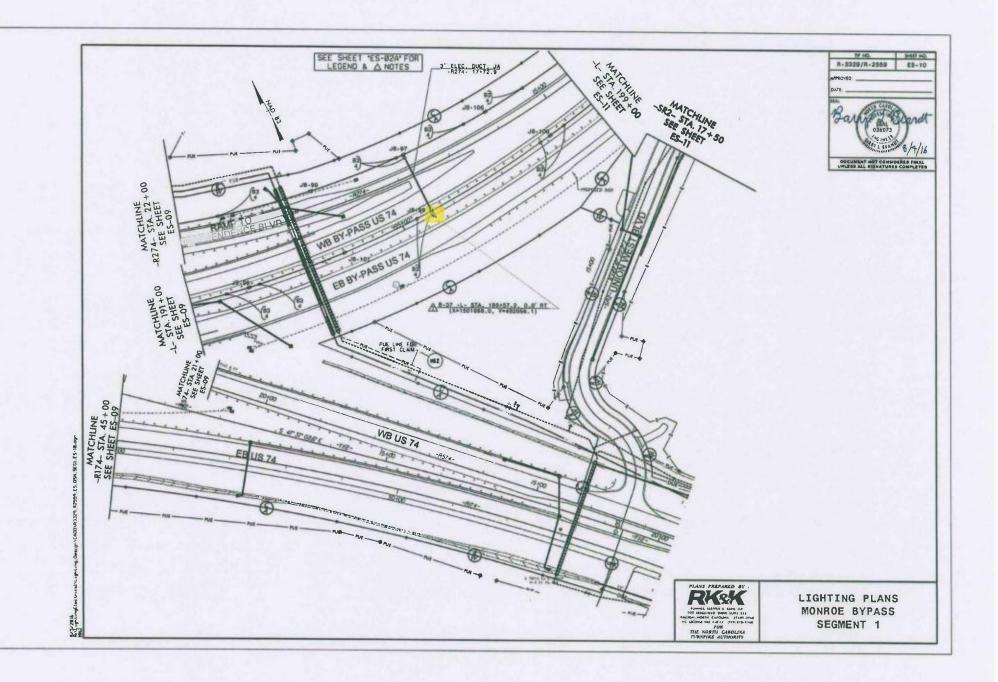


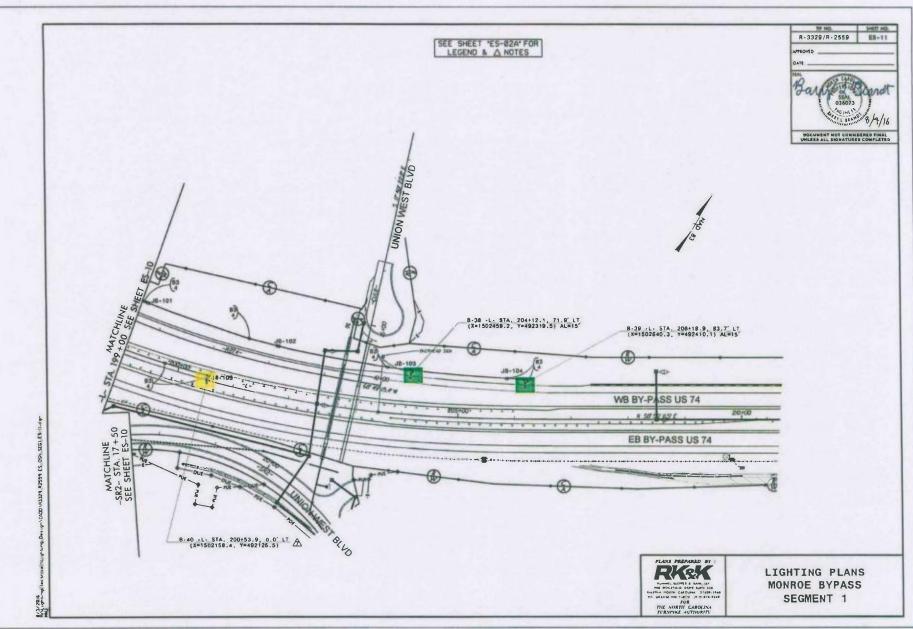












Agenda Item # 3



T. 704.283.3848

www.unioncountync.gov

PRELIMINARY REPORT FOR FISCAL YEAR 2017-2018

- TO: Town of Stallings Council Members The Honorable Wyatt Dunn, Mayor
- FROM: Vann Harrell, Tax Administrator Mitzie Baucom, Division Director, Revenue
- RE: Annual Settlement
- DATE: August 6, 2018

In compliance with N.C.G.S. 105-373(a)(3), attached hereto is a report entitled "Settlement for Current Real Estate and Personal Property Taxes for Fiscal Year 2017-2018" dated August 6, 2018, setting forth my full settlement for all real and personal property taxes in my hands for collection for the fiscal year 2017-2018.

In compliance with N.C.G.S. 105-373(a)(4)(b), attached hereto is a report entitled "Fiscal Year 2017-2018 Settlement for Delinquent Real and Personal Property Taxes for Tax Year 2015-2016" dated August 6, 2018, setting forth my full settlement for all delinquent real and personal property taxes collected during the fiscal year 2017-2018.


Any delinquent accounts will remain in the hands of the Collector for further collection activities pursuant to the North Carolina General Statutes.

Further, I hereby certify that I have made diligent efforts on behalf of the Town of Stallings to collect the taxes owed by the delinquent taxpayers in such a manner that is reasonably necessary as prescribed and allowed by law.

Respectfully Submitted,

Vann Harrelf, Tax Administrator





T. 704.283.3848

www.unioncountync.gov

SETTLEMENT FOR CURRENT REAL AND PERSONAL PROPERTY TAXES FOR FISCAL YEAR 2017-2018

- TO: Town of Stallings Council Members The Honorable Wyatt Dunn, Mayor
- **FROM**: Vann Harrell, Tax Administrator Mitzie Baucom, Division Director, Revenue

DATE: August 6, 2018


CHARGES TO TAX COLLECTOR

 Total amount of all taxes & late list penalties placed in the Tax Collector's hands for collection for the year: 	\$ 3,997,938.77
2. All interest, costs, and fees collected by the Tax Collector	\$ 3,274.99
TOTAL:	\$ 4,001,213.76
CREDITS TO TAX COLLECTOR	
1. All sums deposited by the Tax Collector to the credit of the taxing unit or receipted for by the proper official:	\$ 3,984,473.91
2, Releases allowed by the governing body:	\$ 9,368.37
 The principal amount of outstanding real and personal property taxes: 	\$ 7,371.48

TOTAL:

\$ 4,001,213.76





T. 704.283.3848

www.unioncountync.gov

SETTLEMENT FOR DELINQUENT REAL AND PERSONAL PROPERTY TAXES FOR FISCAL YEAR 2017-2018

- TO: Town of Stallings Council Members The Honorable Wyatt Dunn, Mayor
- **FROM**: Vann Harrell, Tax Administrator Mitzie Baucom, Division Director, Revenue
- CC: Darrell Baucom, Finance Director
- DATE: August 6, 2018

CHARGES TO TAX COLLECTOR

1. Total amount of all taxes & late list penalties placed in the Tax Collector's hands for collection for			
the year:	\$	19,129.95	
2. All interest, costs, and fees collected by the Tax			
Collector	\$	1,225.94	
TOTAL:	\$2	20,355.89	
CREDITS TO TAX COLLECTOR			
1. All sums deposited by the Tax Collector to the			
credit of the taxing unit or receipted for by the proper official:	\$	12,733.05	
2. Releases allowed by the governing body:	\$	101.96	
3. The principal amount of outstanding real and			
personal property taxes:	\$	7,520.88	
TOTAL:	\$2	20,355.89	





T. 704.283.3848

www.unioncountync.gov

FY 17-18 Breakdown of Settlement for Delinquent Real and Personal Property Taxes for Tax Year 2015-2016

	Charges to the Collector											
		Beginning										
		Balance	Levy	Added	Sup	plementals	То	tal Balance				
2016	\$	13,195.99	\$	-	\$		\$	13,195.99				
2015	\$	5,933.96	\$	-	\$			5,933.96				
Totals	\$	19,129.95	\$	-	\$	-	\$	19,129.95				

	Credits to the Collector												
1.00													
						Bal	ance of credits	Prin	ncipal amount				
	Sums	Deposited	Releases	Wr	iteoffs	to (Collector	out	standing				
2016	\$	9,050.56	\$101.96	\$	-	\$	9,152.52	\$	4,043.47				
2015	\$	2,456.55	\$ -	\$	-	\$	2,456.55	\$	3,477.41				
Totals	\$	11,507.11	\$101.96	\$	2. ÷.).	\$	11,609.07	\$	7,520.88				





Union Count

FY 18-19 Order of Collection

Government Center 500 N. Main St. Monroe, NC 28112 Phone: 704.283.3500

Tax Administration Vann Harrell, Tax Administrator 500 N. Main St. Monroe, NC 28112 Phone: 704.283.3748

Assessment Division Robin E. Merry, Assessment Division Director 500 N. Main St. Monroe, NC 28112 Phone: 704.283.3624

TAX CHARGE FOR FISCAL YEAR 2018-2019

TO: Vann Harrell, Tax Administrator for the County of Union

You are hereby authorized, empowered, and commanded to collect the taxes set forth in the 2018 tax records as filed in the Office of Tax Administrator, and in the tax receipts delivered to the Tax Administrator's Office in August 2018, in the amounts and from the taxpayers likewise therein set forth. Such taxes are hereby declared to be first lien on all real property of the respective taxpayers in the Town of Stallings. You are further authorized, empowered, and commanded to collect the 2018 taxes charged and assessed as provided for by law for adjustments, changes, and additions to the tax receipts delivered to you which are made in accordance with law.

This Order shall be a full and sufficient authority to direct, require, and enable you to levy on and sell any real or personal property and attach wages and/or other funds of such taxpayers, for and on account thereof, in accordance with the law.

The Tax Charge will be adjusted monthly according to releases, discoveries, and motor vehicle billings.

General Tax	\$3,605,815.95
Late List Penalties	\$4,017.18
Total Tax	\$3,609, <mark>83</mark> 3.13
Storm water Fee	\$505,356.00

Tax Charge



SIGNATURE PAGE

Witness my hand and official seal this _____day of _____, 2018

Mayor of Stallings

Attest:

Town Clerk

Accepted:

and and 6

Vann Harrell, Union County Tax Administrator

Property Value Tax Report Union County

Page 1 of 5

9/11/2018 16:33:43

Bill Type Source Property Description Jurisdiction	# Records	Land Value	Assessed Value	Exempt Value	Exclusion Amount	Taxable Value	Total Tax
ORIGINAL RE Real Property		1 1 1 1 1 1					
001 - UNION COUNTY	99,356	1,053,150,317	23,333,748,476	1,706,169,652	114,921,269	21,512,657,555	\$46,982,498.21
003 - APPROVED BOND TAX FUND	99,356	1,053,150,317	23,333,748,476	1,706,169,652	114,921,269	21,512,657,555	\$6,647,257.63
011 - COUNTYWIDE FIRE TAX	99,356	1,053,150,317	23,333,748,476	1,706,169,652	114,921,269	21,512,657,555	\$2,215,757.27
012 - COUNTYWIDE EMS TAX	99,356	1,053,150,317	23,333,748,476	1,706,169,652	114,921,269	21,512,657,555	\$5,657,703.19
015 - SPRINGS FIRE TAX	5,717	64,275,534	1,052,385,715	38,321,306	8,256,635	1,005,807,774	\$555,206.78
020 - STALLINGS FIRE TAX	8,989	11,660,581	2,110,461,718	93,579,436	11,645,457	2,005,236,825	\$1,006,628.91
023 - HEMBY BRIDGE FIRE TAX	11,718	13,559,947	2,419,572,815	110,793,741	12,269,553	2,296,509,521	\$1,120,696.40
026 - WESLEY CHAPEL FIRE TAX	11,779	38,249,256	5,139,328,931	231,438,393	6,138,257	4,901,752,281	\$1,735,163.36
028 - WAXHAW FIRE TAX	9,779	72,135,286	2,298,653,947	148,167,864	10,995,751	2,139,490,332	\$1,166,020.89
100 - MONROE SCHOOLS	7,286	14,820,651	1,528,646,775	344,775,445	8,810,384	1,175,060,946	\$5,229,022.17
300 - TOWN OF WINGATE	991	526,795	212,521,753	102,537,710	1,940,600	108,043,443	\$464,586.79
400 - TOWN OF MARSHVILLE	1,212	512,430	162,695,297	32,180,850	1,346,253	129,168,194	\$658,757.79
700 - TOWN OF STALLINGS	6,967	3,446,713	1,624,068,982	51,259,536	7,461,799	1,565,347,647	\$3,365,498.46
930 - TOWN OF FAIRVIEW	1,941	70,926,021	390,976,156	32,346,801	2,373,947	356,255,408	\$71,251.12
970 - VILLAGE OF WESLEY CHAPEL	3,142	17,227,686	950,937,801	40,402,531	2,181,647	908,353,623	\$149,878.15
990 - TOWN OF MINERAL SPRINGS	1,533	5,826,174	261,491,348	12,695,400	2,666,009	246,129,939	\$61,532.48
999 - SCHOOLS TAX	92,070	1,038,329,666	21,805,101,701	1,361,394,207	106,110,885	20,337,596,609	\$90,500,008.28
						Total:	\$167,587,467.88
ORIGINAL PP Personal Property							
001 - UNION COUNTY	22,981	0	1,592,857,604	31,706,805	511,287	1,549,277,833	\$3,383,624.12
003 - APPROVED BOND TAX FUND	22,981	0	1,592,857,604	31,706,805	511,287	1,549,277,833	\$478,724.81
011 - COUNTYWIDE FIRE TAX	22,981	0	1,592,857,604	31,706,805	511,287	1,549,277,833	\$159,574.68
012 - COUNTYWIDE EMS TAX	22,981	0	1,592,857,604	31,706,805	511,287	1,549,277,833	\$407,459.81
015 - SPRINGS FIRE TAX	1,396	0	40,911,284	7,766,078	78,063	32,226,033	\$17,788.85
020 - STALLINGS FIRE TAX	1,797	0	168,903,729	0	0	168,638,576	\$84,656.61
023 - HEMBY BRIDGE FIRE TAX	2,087	0	67,189,646	0	7,131	66,491,844	\$32,448.58
026 - WESLEY CHAPEL FIRE TAX	1,683	0	39,355,516	0	5,564	39,298,578	\$13,911.57
028 - WAXHAW FIRE TAX	1,583	0	34,132,740	0	29,284	33,447,370	\$18,228.95
100 - MONROE SCHOOLS	1,991	0	663,393,092	0	0	663,393,092	\$2,952,099.36
300 - TOWN OF WINGATE	246	0	5,837,751	0	0	5,585,771	\$24,018.77
400 - TOWN OF MARSHVILLE	362	0	35,929,716	0	0	35,704,016	\$182,090.44
							÷,

Copyright (C) 1997-2018 DEVNET Incorporated

Property Value Tax Report Union County

Page 2 of 5

9/11/2018 16:33:43

Jurisdiction				Exempt Value	Exclusion Amount	Taxable Value	Total Tax
ORIGINAL PP Personal Property							
700 - TOWN OF STALLINGS	1,177	0	96,048,335	0	0	95,761,915	\$205,888.09
930 - TOWN OF FAIRVIEW	647	D	21,797,141	0	21,018	21,414,563	\$4,282.91
970 - VILLAGE OF WESLEY CHAPEL	622	0	16,927,337	0	5,564	16,774,109	\$2,767.74
990 - TOWN OF MINERAL SPRINGS	370	0	17,300,362	0	0	17,107,172	\$4,276.82
999 - SCHOOLS TAX	20,990	0	929,464,512	31,706,805	511,287	885,884,741	\$3,942,186.93
						Total:	\$11,914,029.04
ORIGINAL PS PSP							A State of the sta
001 - UNION COUNTY	39	D	2,355,200,001	0	0	2,355,200,001	\$933,119.96
003 - APPROVED BOND TAX FUND	39	0	2,355,200,001	0	0	2,355,200,001	\$132,021.10
011 - COUNTYWIDE FIRE TAX	39	0	2,355,200,001	0	0	2,355,200,001	\$44,007.02
012 - COUNTYWIDE EMS TAX	39	0	2,355,200,001	0	0	2,355,200,001	\$112,367.46
015 - SPRINGS FIRE TAX	13	0	2,075,093,169	0	0	2,075,093,169	\$19,042.76
020 - STALLINGS FIRE TAX	21	0	2,284,381,653	0	D	2,284,381,653	\$18,920.70
023 - HEMBY BRIDGE FIRE TAX	23	0	2,161,498,131	0	0	2,161,498,131	\$14,356.23
026 - WESLEY CHAPEL FIRE TAX	18	0	2,144,240,572	0	0	2,144,240,572	\$14,767.88
028 - WAXHAW FIRE TAX	18	0	2,223,291,038	0	0	2,223,291,038	\$11,084.04
300 - TOWN OF WINGATE	12	0	1,835,395,278	0	0	1,835,395,278	\$14,047.43
400 - TOWN OF MARSHVILLE	16	0	1,394,838,103	0	0	1,394,838,103	\$36,752.59
700 - TOWN OF STALLINGS	12	0	1,790,939,232	0	0	1,790,939,232	\$34,429.40
930 - TOWN OF FAIRVIEW	10	0	2,010,338,358	0	0	2,010,338,358	\$1,789.79
970 - VILLAGE OF WESLEY CHAPEL	13	0	2,036,152,584	0	0	2,036,152,584	\$2,236.22
990 - TOWN OF MINERAL SPRINGS	11	0	2,162,444,411	0	0	2,162,444,411	\$1,571.53
999 - SCHOOLS TAX	39	0	2,355,200,001	0	0	2,355,200,001	\$1,901,274.61
						Total:	\$3,291,788.72
ORIGINAL TOTAL REVENUE UNIT BREAKDOWN							
001 - UNION COUNTY	122,376	1,053,150,317	27,281,806,081	1,737,876,457	115,432,556	25,417,135,389	\$51,299,242.29
003 - APPROVED BOND TAX FUND	122,376	1,053,150,317	27.281,806,081	1,737,876,457	115,432,556	25,417,135,389	\$7,258,003.54
011 - COUNTYWIDE FIRE TAX	122,376	1,053,150,317	27,281,806,081	1,737,876,457	115,432,556	25,417,135,389	\$2,419,338.97
012 - COUNTYWIDE EMS TAX	122,376	1,053,150,317	27.281,806,081	1,737,876,457	115,432,556	25,417,135,389	\$6,177,530.46
015 - SPRINGS FIRE TAX	7,126	64,275,534	3,168,390,168	46,087,384	8,334,698	3,113,126,976	\$592,038.39

Copyright (C) 1997-2018 DEVNET Incorporated

RMERRY

Property Value Tax Report Union County

Page 3 of 5

9/11/2018 16:33:43

Bill Type Source Property Description Jurisdiction	# Records	Land Value	Assessed Value	Exempt Value	Exclusion Amount	Taxable Value	Total Tax
ORIGINAL TOTAL REVENUE UNIT BREAKDO	WN		1000				
020 - STALLINGS FIRE TAX	10,807	11,660,581	4,563,747,100	93,579,436	11,645,457	4,458,257,054	\$1,110,206.22
023 - HEMBY BRIDGE FIRE TAX	13,828	13,559,947	4,648,260,592	110,793,741	12,276,684	4,524,499,496	\$1,167,501.21
026 - WESLEY CHAPEL FIRE TAX	13,480	38,249,256	7,322,925,019	231,438,393	6,143,821	7,085,291,431	\$1,763,842.81
028 - WAXHAW FIRE TAX	11,380	72,135,286	4,556,077,725	148,167,864	11,025,035	4,396,228,740	\$1,195,333.88
100 - MONROE SCHOOLS	9,277	14,820,651	2,192,039,867	344,775,445	8,810,384	1,838,454,038	\$8,181,121.53
300 - TOWN OF WINGATE	1,249	526,795	2,053,754,782	102,537,710	1,940,600	1,949,024,492	\$502,652.99
400 - TOWN OF MARSHVILLE	1,590	512,430	1,593,463,116	32,180,850	1,346,253	1,559,710,313	\$877,600.82
700 - TOWN OF STALLINGS	8,156	3,446,713	3,511,058,549	51,259,536	7,461,799	3,452,048,794	\$3,605,815.95
930 - TOWN OF FAIRVIEW /	2,598	70,926,021	2,423,111,655	32,346,801	2,394,965	2,388,008,329	\$77,323.82
970 - VILLAGE OF WESLEY CHAPEL	3,777	17,227,686	3,004,017,722	40,402,531	2,187,211	2,961,280,316	\$154,882.11
990 - TOWN OF MINERAL SPRINGS	1,914	5,826,174	2,441,236,121	12,695,400	2,666,009	2,425,681,522	\$67,380.83
999 - SCHOOLS TAX	113,099	1,038,329,666	25,089,766,214	1,393,101,012	106,622,172	23,578,681,351	\$96,343,469.82
						Total:	\$182,793,285.64
DRIGINAL Additional Charges							
001 - UNION COUNTY	7,527	0	306,709,612	0	6,193	306,703,419	\$66,984.88
003 - APPROVED BOND TAX FUND	7,527	0	306,709,612	0	6,193	306,703,419	\$9,477.34
011 - COUNTYWIDE FIRE TAX	7,527	0	306,709,612	0	6,193	306,703,419	\$3,158.91
012 - COUNTYWIDE EMS TAX	7,527	0	306,709,612	0	6,193	306,703,419	\$8,067.13
015 - SPRINGS FIRE TAX	476	0	5,134,847	0	0	5,134,847	\$283.63
020 - STALLINGS FIRE TAX	613	0	27,101,809	0	0	27,101.809	\$1,360.60
023 - HEMBY BRIDGE FIRE TAX	714	0	13,179,873	0	0	13,179,873	\$643.07
026 - WESLEY CHAPEL FIRE TAX	607	0	11,193,586	0	0	11,193,586	\$396.27
028 - WAXHAW FIRE TAX	593	0	6,538,028	0	0	6,538,028	\$356.28
100 - MONROE SCHOOLS	826	0	126,552,692	0	0	126,552,692	\$56,316.07
300 - TOWN OF WINGATE	81	0	905,200	0	0	905,200	\$389.23
400 - TOWN OF MARSHVILLE	71	0	5,025,188	0	0	5,025,188	\$2,562.85
700 - TOWN OF STALLINGS	384	0	18,684,380	0	0	18,684,380	\$4,017.18
930 - TOWN OF FAIRVIEW	185	0	3,968,501	0	0	3,968,501	\$79.43
970 - VILLAGE OF WESLEY CHAPEL	202	0	4,962,886	0	0	4,962,886	\$81.96
990 - TOWN OF MINERAL SPRINGS	121	0	984,390	0	0	984,390	\$24.59
999 - SCHOOLS TAX	6,701	0	180,156,920	0	6,193	180,150,727	\$80,168.75
	0,.01			Ŭ	0,.00	,,	400,100.70

Copyright (C) 1997-2018 DEVNET Incorporated

Property Value Tax Report Union County

Page 4 of 5

9/11/2018 16:33:43

він Туре	Source Property Description Jurisdiction	# Records	Land Value	Assessed Value	Exempt Value	Exclusion Amount	Taxable Value	Total Tax
RIGINAL	Additional Charges						12	
F03 - FAIR	RVIEW FIRE FEE	2,221	81,210,486	437,848,237	32,181,901	2,503,301	403,163,035	\$171,890.00
F04 - NEW	SALEM FIRE FEE	3,493	158,932,306	449,483,982	11,057.876	3,242,822	435,183,284	\$252,950.00
F08 - BEA	VER LANE FIRE FEE	3,132	77,712,179	385,542,789	43,218,566	4,623,209	337,701,014	\$245,530.00
F09 - WIN	GATE FIRE FEE	2,221	42,699,402	285,202,184	52,892,405	2,645,779	229,664,000	\$180,780.00
F11 - LAN	ES CREEK FIRE FEE	1,697	67,893,715	157,851,467	5,196,500	2,013,162	150,641,805	\$114,800.00
F12 - SAN	DY RIDGE FIRE FEE	1,994	63,930,184	235,567,963	8,605,728	3,049,008	223,913,227	\$153,600.00
F13 - GRIF	FITH ROAD FIRE FEE	871	15,007,068	112,383,233	3,887,200	902,852	107,593,181	\$70,480.00
F14 - STA	CK ROAD FIRE FEE	1,758	44,379,208	203,328,192	6,773,000	2,446,363	194,108,829	\$127,920.00
F19 - BAK	ERS FIRE FEE	7,202	29,488,873	1,306,137,055	59,976,700	9,824,315	1,236,336,040	\$626,320.00
F21 - UNIC	ONVILLE FIRE FEE	4,485	110,189,610	789,899,402	128,113,000	5,963,732	655,822,670	\$353,560.00
F24 - ALLE	ENS CROSSROADS FIRE FE	1,464	51,364,357	159,162,322	12,029,600	1,556,151	145,576,571	\$104,820.00
F25 - JACI	KSON FIRE FEE	1,833	35,646,499	268,416,479	10,375,700	2,039,664	256,001,115	\$136,190.00
522 DD0	VIDENCE FIRE FEE	122	0	81,145,200	6,378,900	0	74,766,300	\$9,770.00
F32 - PRU								
	LLINGS STORMWATER !	6,433	2,158,024	1,579,775,776	43,225,038	7,461,799	1,529,088,939	\$505,356.00
	,	6,433	2,158,024	1,579,775,776	43,225,038	7,461,799	1,529,088,939 Total:	\$505,356.00 \$3,288,334.17
S20 - STA	,		2,158,024	1,579,775,776	43,225,038	7,461,799		
S20 - STA	LLINGS STORMWATER ?		2,158,024	1,579,775,776 27,588,515,693	43,225,038	7,461,799		
S20 - STA RIGINAL 001 - UNIC	LLINGS STORMWATER ?	OWN					Total:	\$3,288,334.17
S20 - STA PRIGINAL 001 - UNIC 003 - APP	LLINGS STORMWATER ? TOTAL REVENUE UNIT BREAKDO	DWN 129,903	1,053,150,317	27,588,515,693	1,737,876,457	115,438,749	Total: 25,723,838,808	\$3,288,334.17 \$51,366,227.17
S20 - STA RIGINAL 001 - UNIC 003 - APP 011 - COU	LLINGS STORMWATER ? TOTAL REVENUE UNIT BREAKDO ON COUNTY ROVED BOND TAX FUND	DWN 129,903 129,903	1,053,150,317 1,053,150,317	27,588,515,693 27,588,515,693	1,737,876,457 1,737,876,457	115,438,749 115,438,749	Total: 25,723,838,808 25,723,838,808	\$3,288,334.17 \$51,366,227.17 \$7,267,480.88
S20 - STA PRIGINAL 001 - UNIC 003 - APP 011 - COU 012 - COU	LLINGS STORMWATER ? TOTAL REVENUE UNIT BREAKDO ON COUNTY ROVED BOND TAX FUND INTYWIDE FIRE TAX	2000 129,903 129,903 129,903 129,903	1,053,150,317 1,053,150,317 1,053,150,317	27,588,515,693 27,588,515,693 27,588,515,693	1,737,876,457 1,737,876,457 1,737,876,457	115,438,749 115,438,749 115,438,749	Total: 25,723,838,808 25,723,838,808 25,723,838,808	\$3,288,334.17 \$51,366,227.17 \$7,267,480.88 \$2,422,497.88
S20 - STA ORIGINAL 001 - UNIO 003 - APP 011 - COU 012 - COU 015 - SPR	LLINGS STORMWATER TOTAL REVENUE UNIT BREAKDO ON COUNTY ROVED BOND TAX FUND INTYWIDE FIRE TAX	DWN 129,903 129,903 129,903 129,903	1,053,150,317 1,053,150,317 1,053,150,317 1,053,150,317	27,588,515,693 27,588,515,693 27,588,515,693 27,588,515,693	1,737,876,457 1,737,876,457 1,737,876,457 1,737,876,457	115,438,749 115,438,749 115,438,749 115,438,749	Total: 25,723,838,808 25,723,838,808 25,723,838,808 25,723,838,808	\$3,288,334.17 \$51,366,227.17 \$7,267,480.88 \$2,422,497.88 \$6,185,597.59
S20 - STA PRIGINAL 001 - UNIC 003 - APP 011 - COU 012 - COU 015 - SPR 020 - STA	LLINGS STORMWATER TOTAL REVENUE UNIT BREAKDO ON COUNTY ROVED BOND TAX FUND INTYWIDE FIRE TAX INTYWIDE EMS TAX	DWN 129,903 129,903 129,903 129,903 7,602	1,053,150,317 1,053,150,317 1,053,150,317 1,053,150,317 64,275,534	27,588,515,693 27,588,515,693 27,588,515,693 27,588,515,693 3,173,525,015	1,737,876,457 1,737,876,457 1,737,876,457 1,737,876,457 1,737,876,457 46,087,384	115,438,749 115,438,749 115,438,749 115,438,749 115,438,749 8,334,698	Total: 25,723,838,808 25,723,838,808 25,723,838,808 25,723,838,808 3,118,261,823	\$3,288,334.17 \$51,366,227.17 \$7,267,480.88 \$2,422,497.88 \$6,185,597.59 \$592,322.02
S20 - STA ORIGINAL 001 - UNIC 003 - APP 011 - COU 012 - COU 015 - SPR 020 - STAI 023 - HEM	LLINGS STORMWATER TOTAL REVENUE UNIT BREAKDO ON COUNTY ROVED BOND TAX FUND INTYWIDE FIRE TAX INGS FIRE TAX LLINGS FIRE TAX	DWN 129,903 129,903 129,903 129,903 7,602 11,420	1,053,150,317 1,053,150,317 1,053,150,317 1,053,150,317 64,275,534 11,660,581	27,588,515,693 27,588,515,693 27,588,515,693 27,588,515,693 3,173,525,015 4,590,848,909	1,737,876,457 1,737,876,457 1,737,876,457 1,737,876,457 1,737,876,457 46,087,384 93,579,436	115,438,749 115,438,749 115,438,749 115,438,749 115,438,749 8,334,698 11,645,457	Total: 25,723,838,808 25,723,838,808 25,723,838,808 25,723,838,808 3,118,261,823 4,485,358,863	\$3,288,334.17 \$51,366,227.17 \$7,267,480.88 \$2,422,497.88 \$6,185,597.59 \$592,322.02 \$1,111,566.82
S20 - STA RIGINAL 001 - UNIO 003 - APP 011 - COU 012 - COU 015 - SPR 020 - STAI 023 - HEM 026 - WES	LLINGS STORMWATER TOTAL REVENUE UNIT BREAKDO ON COUNTY ROVED BOND TAX FUND INTYWIDE FIRE TAX UNTYWIDE EMS TAX UNGS FIRE TAX LLINGS FIRE TAX	DWN 129,903 129,903 129,903 129,903 7,602 11,420 14,542	1,053,150,317 1,053,150,317 1,053,150,317 1,053,150,317 64,275,534 11,660,581 13,559,947	27,588,515,693 27,588,515,693 27,588,515,693 27,588,515,693 3,173,525,015 4,590,848,909 4,661,440,465	1,737,876,457 1,737,876,457 1,737,876,457 1,737,876,457 1,737,876,457 46,087,384 93,579,436 110,793,741	115,438,749 115,438,749 115,438,749 115,438,749 115,438,749 8,334,698 11,645,457 12,276,684	Total: 25,723,838,808 25,723,838,808 25,723,838,808 25,723,838,808 3,118,261,823 4,485,358,863 4,537,679,369	\$3,288,334.17 \$51,366,227.17 \$7,267,480.88 \$2,422,497.88 \$6,185,597.59 \$592,322.02 \$1,111,566.82 \$1,168,144.28
S20 - STA PRIGINAL 001 - UNIC 003 - APP 011 - COU 012 - COU 015 - SPR 020 - STAI 023 - HEM 026 - WES 028 - WAX	LLINGS STORMWATER TOTAL REVENUE UNIT BREAKDO ON COUNTY ROVED BOND TAX FUND INTYWIDE FIRE TAX INGS FIRE TAX LLINGS FIRE TAX IBY BRIDGE FIRE TAX SLEY CHAPEL FIRE TAX	DWN 129,903 129,903 129,903 129,903 7,602 11,420 14,542 14,087	1,053,150,317 1,053,150,317 1,053,150,317 1,053,150,317 64,275,534 11,660,581 13,559,947 38,249,256	27,588,515,693 27,588,515,693 27,588,515,693 27,588,515,693 3,173,525,015 4,590,848,909 4,661,440,465 7,334,118,605	1,737,876,457 1,737,876,457 1,737,876,457 1,737,876,457 46,087,384 93,579,436 110,793,741 231,438,393	115,438,749 115,438,749 115,438,749 115,438,749 8,334,698 11,645,457 12,276,684 6,143,821	Total: 25,723,838,808 25,723,838,808 25,723,838,808 25,723,838,808 3,118,261,823 4,485,358,863 4,537,679,369 7,096,485,017	\$3,288,334.17 \$51,366,227.17 \$7,267,480.88 \$2,422,497.88 \$6,185,597.59 \$592,322.02 \$1,111,566.82 \$1,168,144.28 \$1,764,239.08
S20 - STA RIGINAL 001 - UNIC 003 - APP 011 - COU 012 - COU 015 - SPR 020 - STAI 023 - HEM 026 - WES 028 - WAX 100 - MON	LLINGS STORMWATER TOTAL REVENUE UNIT BREAKDO ON COUNTY ROVED BOND TAX FUND INTYWIDE FIRE TAX UNTYWIDE EMS TAX UNGS FIRE TAX LLINGS FIRE TAX BY BRIDGE FIRE TAX SLEY CHAPEL FIRE TAX KHAW FIRE TAX	DWN 129,903 129,903 129,903 129,903 7,602 11,420 14,542 14,087 11,973	1,053,150,317 1,053,150,317 1,053,150,317 1,053,150,317 64,275,534 11,660,581 13,559,947 38,249,256 72,135,286	27,588,515,693 27,588,515,693 27,588,515,693 27,588,515,693 3,173,525,015 4,590,848,909 4,661,440,465 7,334,118,605 4,562,615,753	1,737,876,457 1,737,876,457 1,737,876,457 1,737,876,457 1,737,876,457 46,087,384 93,579,436 110,793,741 231,438,393 148,167,864	115,438,749 115,438,749 115,438,749 115,438,749 8,334,698 11,645,457 12,276,684 6,143,821 11,025,035	Total: 25,723,838,808 25,723,838,808 25,723,838,808 25,723,838,808 3,118,261,823 4,485,358,863 4,537,679,369 7,096,485,017 4,402,766,768	\$3,288,334.17 \$51,366,227.17 \$7,267,480.88 \$2,422,497.88 \$6,185,597.59 \$592,322.02 \$1,111,566.82 \$1,168,144.28 \$1,764,239.08 \$1,195,690.16 \$8,237,437.60
S20 - STA RIGINAL 001 - UNIO 003 - APP 011 - COU 012 - COU 015 - SPR 020 - STAI 023 - HEM 026 - WES 028 - WAX 100 - MON 300 - TOW	LLINGS STORMWATER TOTAL REVENUE UNIT BREAKDO ON COUNTY ROVED BOND TAX FUND INTYWIDE FIRE TAX UNTYWIDE EMS TAX UNGS FIRE TAX LLINGS FIRE TAX SLEY CHAPEL FIRE TAX SLEY CHAPEL FIRE TAX KHAW FIRE TAX	DWN 129,903 129,903 129,903 129,903 7,602 11,420 14,542 14,087 11,973 10,103	1,053,150,317 1,053,150,317 1,053,150,317 1,053,150,317 64,275,534 11,660,581 13,559,947 38,249,256 72,135,286 14,820,651	27,588,515,693 27,588,515,693 27,588,515,693 27,588,515,693 3,173,525,015 4,590,848,909 4,661,440,465 7,334,118,605 4,562,615,753 2,318,592,559	1,737,876,457 1,737,876,457 1,737,876,457 1,737,876,457 1,737,876,457 46,087,384 93,579,436 110,793,741 231,438,393 148,167,864 344,775,445	115,438,749 115,438,749 115,438,749 115,438,749 8,334,698 11,645,457 12,276,684 6,143,821 11,025,035 8,810,384	Total: 25,723,838,808 25,723,838,808 25,723,838,808 25,723,838,808 3,118,261,823 4,485,358,863 4,537,679,369 7,096,485,017 4,402,766,768 1,965,006,730	\$3,288,334.17 \$51,366,227.17 \$7,267,480.88 \$2,422,497.88 \$6,185,597.59 \$592,322.02 \$1,111,566.82 \$1,168,144.28 \$1,764,239.08 \$1,195,690.16 \$8,237,437.60
S20 - STA ORIGINAL 001 - UNIO 003 - APP 011 - COU 012 - COU 015 - SPR 020 - STAI 023 - HEM 026 - WES 028 - WAX 100 - MON 300 - TOW 400 - TOW	LLINGS STORMWATER TOTAL REVENUE UNIT BREAKDO ON COUNTY ROVED BOND TAX FUND INTYWIDE FIRE TAX INGS FIRE TAX LLINGS FIRE TAX BY BRIDGE FIRE TAX SLEY CHAPEL FIRE TAX KHAW FIRE TAX INOE SCHOOLS	DWN 129,903 129,903 129,903 129,903 7,602 11,420 14,542 14,087 11,973 10,103 1,330	1,053,150,317 1,053,150,317 1,053,150,317 1,053,150,317 64,275,534 11,660,581 13,559,947 38,249,256 72,135,286 14,820,651 526,795	27,588,515,693 27,588,515,693 27,588,515,693 27,588,515,693 3,173,525,015 4,590,848,909 4,661,440,465 7,334,118,605 4,562,615,753 2,318,592,559 2,054,659,982	1,737,876,457 1,737,876,457 1,737,876,457 1,737,876,457 46,087,384 93,579,436 110,793,741 231,438,393 148,167,864 344,775,445 102,537,710	115,438,749 115,438,749 115,438,749 115,438,749 8,334,698 11,645,457 12,276,684 6,143,821 11,025,035 8,810,384 1,940,600	Total: 25,723,838,808 25,723,838,808 25,723,838,808 25,723,838,808 3,118,261,823 4,485,358,863 4,537,679,369 7,096,486,017 4,402,766,768 1,965,006,730 1,949,929,692	\$3,288,334.17 \$51,366,227.17 \$7,267,480.88 \$2,422,497.88 \$6,185,597.59 \$592,322.02 \$1,111,566.82 \$1,168,144.28 \$1,764,239.08 \$1,195,690.16 \$8,237,437.60 \$503,042.22
S20 - STA ORIGINAL 001 - UNIO 003 - APP 011 - COU 012 - COU 015 - SPR 020 - STAU 023 - HEM 026 - WES 028 - WAX 100 - MON 300 - TOW 700 - TOW	LLINGS STORMWATER TOTAL REVENUE UNIT BREAKDO ON COUNTY ROVED BOND TAX FUND INTYWIDE FIRE TAX INGS FIRE TAX LLINGS FIRE TAX BBY BRIDGE FIRE TAX SLEY CHAPEL FIRE TAX SLEY CHAPEL FIRE TAX KHAW FIRE TAX INOE SCHOOLS VN OF WINGATE	2000 129,903 129,903 129,903 129,903 7,602 11,420 14,542 14,087 11,973 10,103 1,330 1,661	1,053,150,317 1,053,150,317 1,053,150,317 1,053,150,317 64,275,534 11,660,581 13,559,947 38,249,256 72,135,286 14,820,651 526,795 512,430	27,588,515,693 27,588,515,693 27,588,515,693 27,588,515,693 3,173,525,015 4,590,848,909 4,661,440,465 7,334,118,605 4,562,615,753 2,318,592,559 2,054,659,982 1,598,488,304	1,737,876,457 1,737,876,457 1,737,876,457 1,737,876,457 1,737,876,457 46,087,384 93,579,436 110,793,741 231,438,393 148,167,864 344,775,445 102,537,710 32,180,850	115,438,749 115,438,749 115,438,749 115,438,749 8,334,698 11,645,457 12,276,684 6,143,821 11,025,035 8,810,384 1,940,600 1,346,253	Total: 25,723,838,808 25,723,838,808 25,723,838,808 25,723,838,808 3,118,261,823 4,485,358,863 4,537,679,369 7,096,485,017 4,402,766,768 1,965,006,730 1,949,929,692 1,564,735,501	\$3,288,334.17 \$51,366,227.17 \$7,267,480.88 \$2,422,497.88 \$6,185,597.59 \$592,322.02 \$1,111,566.82 \$1,168,144.28 \$1,764,239.08 \$1,195,690.16 \$8,237,437.60 \$503,042.22 \$880,163.67

Copyright (C) 1997-2018 DEVNET Incorporated

RMERRY

Property Value Tax Report Union County

Page 5 of 5

9/11/2018 16:33:43

Bill Type	Source Property Description Jurisdiction	# Records	Land Value	Assessed Value	Exempt Value	Exclusion Amount	Taxable Value	Total Tax
ORIGINAL	TOTAL REVENUE UNIT BREAKDO	WN						
990 - TOW	IN OF MINERAL SPRINGS	2,035	5.826,174	2,442,220,511	12,695,400	2,666,009	2,426,665,912	\$67,405.42
999 - SCH	OOLS TAX	119,800	1,038,329,666	25,269,923,134	1,393,101,012	106,628,365	23,758,832,078	\$96,423,638.57
F03 - FAIF	IVIEW FIRE FEE	2,221	81,210,486	437,848,237	32,181,901	2,503,301	403,163,035	\$171,890.00
F04 - NEW	SALEM FIRE FEE	3,493	158,932,306	449,483,982	11,057,876	3,242,822	435,183,284	\$252,950.00
F08 - BEA	VER LANE FIRE FEE	3,132	77,712,179	385,542,789	43,218,566	4,623,209	337,701,014	\$245,530.00
F09 - WIN	GATE FIRE FEE	2,221	42,699,402	285,202,184	52,892,405	2,645,779	229,664,000	\$180,780.00
F11 - LAN	ES CREEK FIRE FEE	1,697	67,893,715	157,851,467	5,196,500	2,013,162	150,641,805	\$114,800.00
F12 - SAN	DY RIDGE FIRE FEE	1,994	63,930,184	235,567,963	8,605,728	3,049,008	223,913,227	\$153,600.00
F13 - GRI	FFITH ROAD FIRE FEE	871	15,007,068	112,383,233	3,887,200	902,852	107,593,181	\$70,480.00
F14-STA	CK ROAD FIRE FEE	1,758	44,379,208	203,328,192	6,773,000	2,446,363	194,108,829	\$127,920.00
F19 - BAK	ERS FIRE FEE	7,202	29,488,873	1,306,137,055	59,976,700	9,824,315	1,236,336,040	\$626,320.00
F21 - UNIC	ONVILLE FIRE FEE	4,485	110,189,610	789,899,402	128,113,000	5,963,732	655,822,670	\$353,560.00
F24 - ALLI	ENS CROSSROADS FIRE FE	1,464	51,364,357	159,162,322	12,029,600	1,556,151	145,576,571	\$104,820.00
F25 - JAC	KSON FIRE FEE	1,833	35,646,499	268,416,479	10,375,700	2,039,664	256,001,115	\$136,190.00
F32 - PRC	VIDENCE FIRE FEE	122	0	81,145,200	6,378,900	0	74,766,300	\$9,770.00
\$20 - STA	LLINGS STORMWATER	6,433	2,158,024	1,579,775,776	43,225,038	7,461,799	1,529,088,939	\$505,356.00
							Total:	\$186,081,619.81

Resolution Directing the Clerk to Investigate a Petition Received under N.C.G.S. 160A-31

WHEREAS, a petition requesting annexation of an area described in said petition (Parcel No.: 07075013) on Funderburk Drive was received on September 4, 2018 by the Town of Stallings; and

WHEREAS, G.S. 160A-31 provides that the sufficiency of the petition shall be investigated by the Town Clerk before further annexation proceedings may take place; and

WHEREAS, the Town Council of the Town of Stallings deems it advisable to proceed in response to this request for annexation;

NOW, THEREFORE, BE IT RESOLVED by the Town Council of the Town of Stallings that:

The Town Clerk is hereby directed to investigate the sufficiency of the above described petition and to certify as soon as possible to the Town Council the result of her investigation.

Approved this the 24nd day of September, 2018.

Attest:

Wyatt Dunn, Mayor

Erinn E. Nichols, Town Clerk

Approved as to form:

Cox Law Firm, PLLC