

Access for the Electronic Meeting

Via phone: 1-646-558-8656

Via web:

https://zoom.us/j/98252099322?pwd=Mit4S HpmYm1SOGdjem1uR08ySEJ0UT09

Via Zoom App:

Meeting ID: 982 5209 9322

Password: 898698

June 22, 2020

Stallings Town Hall 315 Stallings Road Stallings, NC 28104 704-821-8557

www.stallingsnc.org

Town Council Agenda

	Time	Item	Presenter	Action Requested/Next Step	
	7:00 p.m.	Invocation	Wyatt Dunn,	NA	
		Pledge of Allegiance	Mayor		
		Call the Meeting to Order			
	7:05 p.m.	Public Comment	Wyatt Dunn,	NA	
			Mayor		
1.	7:20 p.m.	Agenda Approval	Wyatt Dunn,	Approve agenda as written.	
			Mayor	(ADD, IF APPLICABLE: with changes as described by Mayor Dunn)	
				, , .	
				Motion: I make the motion to:	
				Approve the Agenda as presented; or	
				2) Approve the Agenda with	
				the following changes:	
2.	7:25 p.m.	2020-21 FY Budget Ordinance	Alex Sewell,	Adopt the budget	
	_		Town Manager		
3.	7:35 p.m.	Divide Golf Course Maintenance	Wyatt Dunn,	Discussion and possible action	
		(tabled from June 8 meeting)	Mayor		
4.	7:45 p.m.	In-person Council Meetings	Alex Sewell,	Discussion	
			Town Manager		
5.	7:55 p.m.	Epcon Courtyards at Lawyers Road (Dunn)	Wyatt Dunn,	Discussion	
			Mayor		
6.	8:05 p.m.	Adjournment	Wyatt Dunn,	Motion to adjourn	
			Mayor		



Note: The FY 2020-21 Proposed Budget and corresponding Budget Message were originally submitted on May 19, 2020. Subsequently, the Town has received additional information affecting revenue projections. Based on this additional information, the Town Manager is submitting an updated budget proposal with decreased revenues and expenditures.

June 1, 2020

Honorable Mayor and Members of Council Town of Stallings, North Carolina:

Pursuant to the Local Government Budget and Fiscal Control Act and N.C. General Statute 159-11, the Annual Budget for Fiscal Year 20-21 is submitted for your consideration:

General Fund	\$6,905,400
Appropriated General Fund Balance	\$2,091,800
Storm Water Fund	\$ 515,500
Total	\$9,512,700

This budget proposal represents the commitment of the Town Council to its strategic priorities and corresponding strategies unanimously approved as generally summarized as follows:

FY 2020-21 TOWN COUNCIL PRIORITIES

- 1.) Create a Stallings Downtown
- Approved Strategy Focus resources on establishing a "core" downtown area that will serve as a catalyst and ultimately lead to market-driven downtown development.
- 2.) Review and Amend Land Use Plans to Better Align with Council's Vision
- Approved Strategy Work with Land Use Attorney Mac McCarley to identify remaining land use issues and develop a plan of action.
- 3.) Economic Development
- Approved Strategy Develop a 5-Year E.D. Strategic Plan and Recognize Existing Businesses
- 4.) Transportation
- Approved Strategy Increase Likelihood of CRTPO Funds Through an Updated Transportation Master Plan and TCC Participation
- 5.) Communications Push News Out on Social Media

- Approved Strategy Maintain Professional Communications Using Existing Resources and Provide Council Cost Estimates to Enhance Communications
- 6.) Enhance Blair Mill Park
 - Approved Strategy Define Council Vision and Use Grant Funds to Help Develop Blair Mill Park

These goals provide the foundation upon which the budget is built. Over the course of four budget workshop sessions and many hours of staff research and development, this budget was explained and discussed in detail. Ultimately, the Council provided additional direction on key budgetary decisions that form the basis of this proposed budget.

This budget proposal is also influenced by external factors including the condition of the national, state, and local economies, the COVID-19 pandemic, the emergency and pre-emergent needs identified in our community by the elected body, staff, advisory boards, and the goals noted above. Armed with the knowledge that this document represents a significant amount of careful consideration and study, this budget should allow the Town to meet its obligations, progress towards its goals, and remain fiscally strong.

Once a final budget is approved, the Town will use its new strategic Balanced Scorecard to monitor and track progress towards meeting the Council's priorities (along with other measures ultimately aligned under the Town's mission).

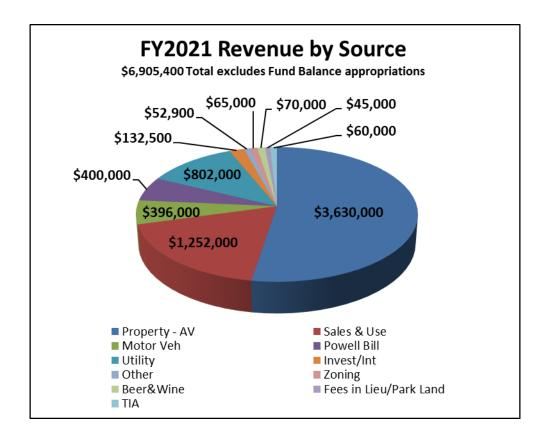
Please allow me to express gratitude to the Town Council, staff, and advisory boards for their hard work and input on this budget. While the creation of this budget proposal was a teameffort, I would like to especially recognize our Finance Officer Marsha Gross for working many hours to ensure our budget process is smooth.

GENERAL FUND

REVENUES

To maintain a prudent fiscal posture and considering the ongoing COVID-19 pandemic, this budget proposal takes a conservative approach to all revenue estimates. These revenue estimates are based upon our examination of guidance from the State, Union County, North Carolina League of Municipalities, and analysis of local trends. While we are not able to predict the future perfectly, using a conservative approach to revenue estimates and conducting thorough analysis decrease the likelihood of a major revenue shortfall during a fiscal year.

In comparison to FY 19-20, budgeted revenues in FY 20-21 decrease by \$2,294,947(20.3%) from \$11,292,147 to \$8,997,200. If fund balance appropriations and one-time transportation revenues are removed from the equation, budgeted revenues decrease by \$54,600 (0.8%) from \$6,960,000 to \$6,905,400. The following chart shows revenues by source:



Tax Rate:

The Town's largest revenue source is ad valorem property tax. This budget proposal does not recommend an increase to the tax rate but rather maintains the tax rate at \$0.215 per \$100 valuation

¹ This includes funds related to the Chestnut-Matthews Weddington Roundabout project and transportation impact analysis (TIA) fees which are offset proportionally by expenditures dependent on the amount that are received in a given fiscal year.

to cover the operational budget and capital projects as decided by Council. The proposed tax rate will generate an estimate of \$3,626,000 of ad valorem property tax revenue adjusted for a tax collection rate of 98.5%. Overall, this is a projected decrease of \$47,981 (1.3%) from the FY 19-20 projection.

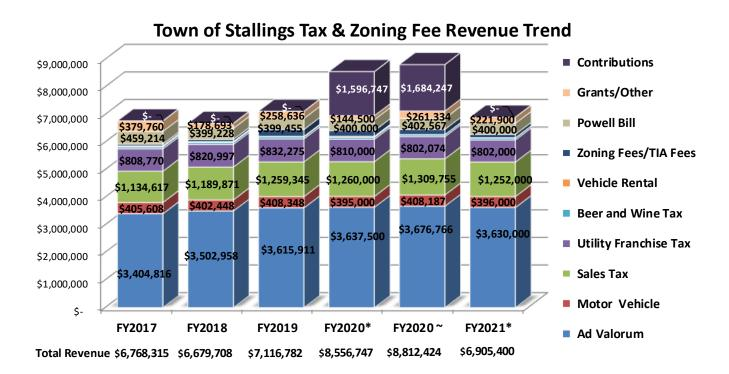
It is unclear what affect the COVID-19 pandemic will have on the Town's tax collection rate because Stallings' has no local historical precedent. However, a comparison can be cautiously made to the Great Recession due to foreclosure rates being high.

Fiscal Year End	% Collected Within the Fiscal year of the Levy	% Collected Subsequently in Total
2006	98.72%	99.59%
2007	98.37%	99.95%
2008	98.38%	99.96%
2009	98.03%	99.35%
2010	99.03%	99.98%
2011	98.76%	99.97%
2012	98.73%	99.99%
2013	99.09%	99.98%
2014	99.06%	99.93%
2015	99.35%	99.92%
2016	99.59%	99.99%
2017	99.67%	99.98%
2018	99.84%	99.97%
2019	99.81%	99.81%

Prior to the Great Recession, the 2006 tax collection rate was 98.72%. During the Great Recession, national foreclosure rates were the highest in 2010. That same year, the Town reported a 99.03% collection rate. The lowest tax collection rate during the Great Recession was 98.03% in 2009 which is 0.69% lower than the pre-recession level in 2006. If the 2019 collection rate of 99.81% is reduced by 0.69% (the difference between 2006 and the low point of the Great Recession era) you arrive at a collection rate of 99.12%. Due to the uncertainty surrounding the pandemic, this budget proposal takes a more fiscally conservative posture and reduces the collection rate further to 98.5%. Notably, the Town historically has eventually collected well over 99% of its taxes, even if the tax collection rate drops in a given fiscal year. This is likely due to to effective collection tools/methods along with the long-term strength of the Charlotte area economy.

Other Revenue:

The remainder of the General Fund is funded largely by sales and use tax, franchise and utility tax, Powell Bill funding for road and sidewalk maintenance, motor vehicle taxes, fund balance appropriations, and miscellaneous revenues. Below is a chart showing revenue trend data:



Note: FY2020* - Budgeted Revenues

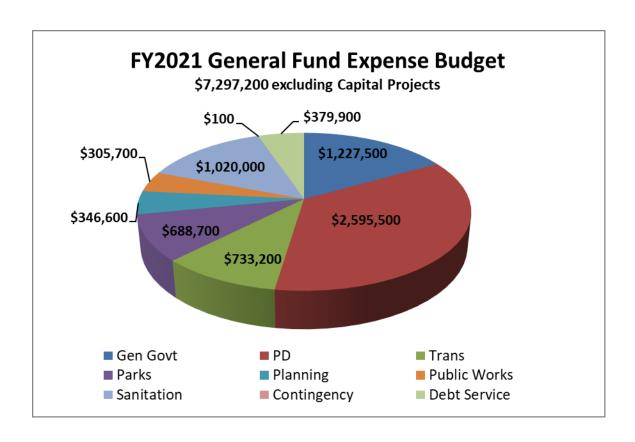
FY2020 ~ Projected actual revenues FY2021* - Proposed budgeted revenues

The Town's second largest revenue source is sales and use tax. For FY 20-21, this budget proposal shows sales and use tax decreasing by \$57,755 (4.4%) compared to FY 19-20 projections. Due the uncertainty caused by the COVID-19 pandemic, this projection is even more conservative than the "Most Conservative" sales tax scenario offered by the N.C. League of Municipalities.

EXPENSES

In comparison to FY 19-20 budgeted expenditures, expenditures in FY 20-21 decrease by approximately \$2,294,947 (20.3%) from \$11,292,147 to \$8,997,200. However, if transfers to capital projects, one-time transportation improvements², debt service, and contingency are removed, expenditures increase by \$109,000 (1.6%) from \$6,725,100 to \$6,834,100.

² This includes funds related to the Chestnut-Matthews Weddington Roundabout project and transportation impact analysis (TIA) fees which are offset proportionally by expenditures dependent on the amount that are received in a given fiscal year.



Budget Highlights for FY 2020-2021:

While not attempting to provide an exhaustive review, here are some expenditure highlights:

Personnel:

- Overall, budgeted personnel costs including fringe benefits increase by \$134,347.
- In conjunction with larger national economic trends, health insurance premiums increased 2.47% from prior year. This increase is low compared to the prior year increase of 15.3% in FY 19-20. The Town has a wellness program that helps keep costs down.
- Workers Compensation renewal premiums decrease 15.32% from the prior year with a decrease in both rates and our experience modifier. This is due to the Town's safety initiatives, a large claim dropping off the "look-back" period, and good fortune.
- State mandated retirement rates increased from 9.06% to 10.27% for the Local General Class and from 9.70% to 10.84% in the Local Law Enforcement Officer Class.
- In accordance with the Town's Pay Policy, and as approved by Council, personnel salaries will increase from a cost-of-living adjustment of 2.3%, a 2% pay step increase for eligible personnel is delayed and will become

effective January 1, 2021, and Council will decide if the 1% performance bonus is awarded in November. The last two decisions were made in an effort to be good public stewards during the ongoing COVID-19 pandemic.

General Government:

- Overall, the general government budget decreases by \$305,100 (19.9%).
- The Town began the construction project to renovate the entry and second floor of the existing/old Town Hall following the completion of the New Town Hall with council chambers in FY 19-20. This renovation converts the old council chamber into much needed space for the Town's administrative and police staff. The cost of the renovation was \$392,100 which explains the decrease in the General Government department budget.
- Outside services increased \$45,600 due largely to the funds needed for Economic Development Plan Implementation (\$40,000 a Council priority) and janitorial costs for the New Town Hall.
- Union County Board of Elections notified the Town there would be no expenses related to the November 2020 election.
- 1st and 2nd Floor lobby/bathroom updates are budgeted for in coordination with ongoing renovation of the second floor of the old Town Hall.
- Funding is including for historical signage per the Historical Committee's recommendation.

Public Safety:

- Overall, the public safety budget increases by \$32,400 (1.3%).
- This majority of this increase comes from personnel and related costs. In addition to the Town's normal pay policy increases, the department now has 2 former employees budgeted for separation allowance mandated by law.
- This budget proposal includes funds for the scheduled replacement of 2 patrol vehicles with mileage either already over 100,000 or almost over 100,000. Due to extra demand on patrol vehicles, it is cost-efficient for the Town to regularly replace vehicles at this mileage level.
- This proposal includes additional funds necessary to have the Police Department to start the multi-year process of becoming CALEA accredited including a \$4,000 increase for accreditation fees and a reallocation of existing funds to add a part-time accreditation manager. CALEA accreditation is a process to assure that the police department is functioning at the highest level of police standards.
- Funds are included to replace body and in-car cameras using a phased approach and provide software in support of policy improvement and training.

Transportation: (Streets & Highways; Powell Bill)

- The total transportation budget decreases by \$2,024,647 (73.4%).
- This decrease is largely due to the Town budgeting in FY 19-20 \$350,000 plus an additional \$1,596,747 (a developer contribution) to enhance and expedite construction of North Carolina department of Transportation's ("NCDOT") Chestnut Roundabout project. These funds were expensed in FY 19-20 and paid to the NCDOT to begin construction of the roundabout. No additional liability is expected from this intersection in FY 20-21.
- For FY 19-20, the Town budgeted \$111,500 for Transportation Impact Analysis (TIA) fees. These funds are received from developers and expended only for the strict purpose a creating a TIA for that developer's potential project. Because these revenues vary based on the number/type of the projects in the queue, expenditure levels are difficult to predict. For FY 20-21, the budgeted amount was reduced to \$60,000 due to this uncertainty. If more projects come in requiring TIAs, the Town can do a budget amendment to account for the exact cost to offset the revenues received.
- \$400,000 is included to resurface and maintain Stallings streets. The Town is scheduled to resurface 11 streets totaling 0.85 miles in FY 20-21 (Town streets total 53.23 miles). Each year Town engineers assess and quantitatively determine the streets with the greatest resurfacing needs using an engineering methodology originally developed by the Army Corp of Engineers. Using this evaluation system, funding is applied to streets deemed to be in the worst condition. Using this framework, the Town can confidently state that it is resurfacing roads based on the greatest need.
- \$25,000 is included to continue installing street signage with the Town logo. The Town's Comprehensive Land Use Plan indicates that the enhancement of gateways/entrance points and street signage will help the Town accomplish the objective of enhancing our identity.³

Environmental Protection: (Sanitation)

• The total Environmental Protection budget increases by \$20,400 (2%).

- The Town contracts with a solid waste provider for collection of solid waste, recycling, and yard debris. Additionally, the Town has historically done a one-time annual bulk item collection through our solid waste provider.
- This increase accounts for a CPI rate increase required by our solid waste contract as well as a projected rise in the number of homes serviced.

³ Notably, this budget proposal removes \$50,000 in funding for Town gateway signage construction documents due to fiscal constraints.

Economic & Physical Development: (Planning & Zoning)

- The total Economic & Physical Development budget decreases by \$32,500 (8.6%).
- This overall decrease is largely due to outside services decreasing \$40,200 in FY 20-21 due to the completion of construction documents for greenway signage and conceptual design of Town gateway signage.

Public Works:

- The total Public Works budget decreases by \$34,400 (10.1%).
- This decrease is largely due to the transfer of part-time parks maintenance employees from Public Works to the Cultural Recreation department which accounts for about a \$35,300 decrease. This impetus so this transfer was a recommendation from the recent pay and classification study, which noted that most of the work done by these positions is for parks.
- With the completion of the new Public Works Building in FY 19-20, the
 department now has adequate space to secure all equipment and the capacity
 to begin expanding their capabilities and bring more work in-house where
 cost-efficient.
- Funds are included to purchase equipment which will reduce the use of outside contractors including a mini excavator and dump trailer.

Cultural and Recreation:

- The total Cultural and Recreation budget increases by \$77,100 (12.6%).
- As explained below, this increase is largely due to the transfer of parks maintenance staff from Public Works, converting a part-time maintenance position to full-time, and several capital investments in Town parks.
- As noted in the Public Works budget, the part-time maintenance staff will be moved to Cultural and Recreation department for FY 20-21 (\$35,300). In addition, one of the part-time maintenance positions will be converted to full-time (\$26,000) because it is cost-efficient to perform several tasks inhouse such as grass mowing and splash pad maintenance, to give the Town greater work force stability (and thus service stability) when it comes to park maintenance/support, and to help with establishing a Farmers Market (a Council priority).
- Funding is included to enhance programming and reduce events resulting in a net decrease of \$13,500.
 - Programming In FY 19-20, the Parks & Recreation Department was temporarily housed in the administration building while waiting for construction of their new offices in New Town Hall to be

- completed. During this construction, programming space was unavailable, and the FY 19-20 budget was decreased to reflect these space limitations. With the completion of New Town Hall, more programming space is available and so an additional \$4,000 is included to increase programming.
- Events With the increase in programming funding, this proposal also includes a decrease of \$17,500⁴ for events based on Council feedback and due to the likely continued impact of the COVID-19 pandemic on park events. The following events budgets have been reduced: Summer Movie Series, National Night Out with Stallings Police, Christmas-in-the-Park, and the Easter event. The following events have been eliminated: Backyard Blockbuster Movie Nights, National Parks & Recreation Month, Valentine Event, and Touch-A-Truck.
- With the Council priority of creating a downtown, \$3,000 is included for Farmers Market start-up costs and an additional \$15,000⁵ is budgeted for related infrastructure. Farmers Markets have been successful in other jurisdictions in helping to bring people to downtown areas.
- The popularity of Town parks continues to grow and, to continually improve and responsibly maintain our parks, this proposal includes \$70,000 for capital items. In addition to \$15,000 for Farmers Market infrastructure, this proposal includes \$20,000 for additional shades in Stallings Municipal Park and \$15,000 for Blair Mill Park upgrades and maintenance.
 - O Notably, enhancing Blair Mill Park is a Council priority for FY 20-21 with an approved strategy of defining Council vision and using grant funds to help develop Blair Mill Park. During budget discussions, it was determined that it was not financially feasible to conduct the necessary studies required for grant eligibility and to move these costs tentatively to the following fiscal year (FY 21-22). However, staff would still recommend working to define Council vision as desired vision will help determinate appropriate next steps.
- The Town is currently in the process of creating construction documents for a greenway segment by Blair Mill Park and Vickery subdivision. Once construction costs are determined, staff will bring this for Council's consideration.

10

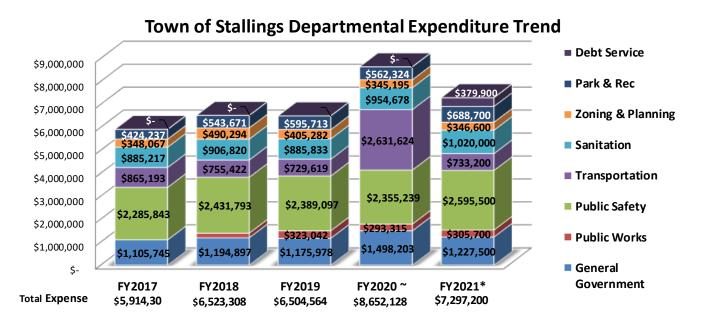
⁴ This includes a reduction of \$12,500 from events plus an additional subsequent \$5,000 reduction for summer concerts due to fiscal constraints. Please note the \$12,500 is calculated as a reduction from the FY 19-20 budget number of \$84,500 while the initial departmental budget request was \$85,000 and so the reduction from that number was \$13,000. Please note that \$3,000 for Farmers Market startup is also included in this line item but not included in this discussion (see the subsequent bullet point).

⁵ This was initially budgeted at \$30,000 but reduced to \$15,000 due to fiscal constraints.

Debt Service:

- A loan in the amount of \$2,918,000 related to the construction of the New Town Hall and Public Works Building was secured in February 2019 at an interest rate of 3.45% and a term of 10 years. Principal payments of \$291,800 are due annually and began in March 2020.
- The Town's stated long-term plan to paying these debt obligations is, for the first several years, to pay the annual debt service principal from fund balance reserves while using annual funds to pay the annual interest. Once reimbursement funds are received from the Potter/Pleasant Plains project, the Town will use these funds to pay off a large amount of this debt service.
- The amount of \$291,800 is included in the FY20120-21 budget for the March 2021 payment as well as \$88,100 in interest.

Expenditure Trend Data:



Note: FY2020~ - Projected actual expenditures FY2021* - Proposed budgeted expenditures

Fund Balance Analysis:

Fund balance is simply explained as the amount of assets in excess of liabilities in a given fund. The benefits of having a healthy fund balance include enabling the Town to meet our financial obligations without interruptions due to cash flow, having a good credit rating, generating investment income, eliminating the need for short-term borrowing, and providing a reserve of funds to respond to emergencies, opportunities, and non-reoccurring capital needs.

The North Carolina Local Government Commission (LGC) monitors the level of fund balance each locality maintains as a sign of their relative financial strength. One significant benchmark the LGC uses is that fund balance must amount to at least 8% of total expenditures, below which they express concern to the locality and direct action to increase the balance. In addition to the 8% State requirement, the Town through adopted policy requires itself to maintain a minimum available fund balance of 30% of budgeted expenditures. The Town maintains a strong level of fund balance in the General Fund as evidenced by our most recent projection that available fund balance will be approximately 94.64% of total budgeted expenditures at June 30, 2020.

As of 4/30/20, here is a overview of the Town's fund balance levels:⁷

	 7/1/2019 Balance	Change in Balance	4/30/2020 Balance
Unassigned Fund Balance	\$ 3,270,119	\$ -	\$ 3,270,119
Stabilization by State Statute	462,389	-	\$ 462,389
Powell Bill	239,450	63,547	\$ 302,997
Drug Forfeiture	25,545	27,717	\$ 53,262
Capital Project Commitment - Chestnut Lane Roundabout	350,000	(350,000)	\$ -
Capital Project Fund - Potter/Pleasant Plains	1,214,648	(20,188)	\$ 1,194,461
Capital Project Fund - New Town Hall and PW Buildings	2,141,651	(2,072,186)	\$ 69,465
Fees in Lieu of Park Land	374,474	-	\$ 374,474
Appropriated Fund Balance for FY2020 Expenditures	2,016,800	-	\$ 2,016,800
30 Percent Reserve	2,654,040	-	\$ 2,654,040
YTD Revenue less Expenditures	-	245,701	245,701
Total Fund Balance - General Fund	\$ 12,749,116	\$ (2,105,408)	\$ 10,643,709
Fund Balance - Storm Water	\$ 1,670,561	\$ (152,382)	\$ 1,518,179

This FY 20-21 budget proposal includes the following fund balance allocations and corresponding expenditures:

0 \$366,800

- \$291,800 This amount is for the principal portion of the annual debt service payment for the New Town Hall loan.
- \$75,000 This amount includes \$40,000 for implementation of an economic development strategic plan, \$20,000 for new park shades for Stallings Municipal Park, and \$15,000 for Farmers Market infrastructure.

⁶ Projection as of 5/18/20. Available Fund Balance - \$8,690,978; Expenditures at \$9,183,947 – Capital projects are removed from this calculation.

⁷ From the April financial report. Some additional notes:

Overall General Fund Balance decrease is due expenditures on the New Town Hall and Public Works Buildings

[•] Revenue less Expenses expected through 4/30/2020 is \$770K

[•] Powell Bill fund changes are Powell Bill Revenue less expenditures

[•] Drug Forfeiture represents Federal funds received less expenses

[•] Storm Water Fund balance expenditures reflect the appropriation of \$208K in funds to Capital Project Fund for underground water detention

- \$1,700,000 This amount is for the estimated construction cost for Potter/Pleasant Plains project. This project is discussed below under the "CAPITAL PROJECT FUNDS" section.
- \$25,000 Drug forfeiture funds restricted for law enforcement purposes to address needs as they arise.

STORMWATER FUND

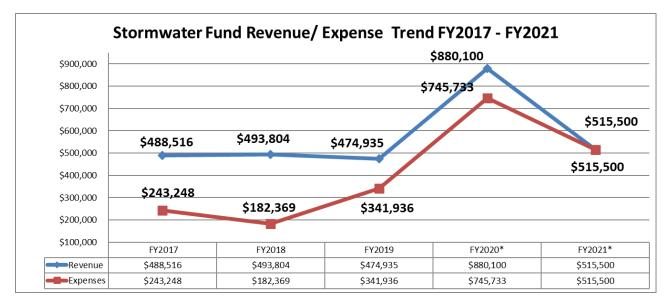
The Town operates a stormwater utility fund as an enterprise fund. Revenues come from stormwater fees charged on properties and the Town uses these funds to maintain/improve the Town's public stormwater system. This proposal recommends keeping the FY 20-21 stormwater rate unchanged at \$46 per lot for residential and \$33 per ERU for commercial properties which generates over \$500,000 in revenue annually. These revenues will allow the Town to continue inspections, maintain our stormwater system, and otherwise continue to meet the standards of the federally mandated Phase II stormwater program.

For FY 20-21, revenues and expenses decrease by \$343,000 (40%) compared to the FY 19-20 budget. In FY 19-20, the Town budgeted \$358,000 from fund balance to help cover the cost of an underground stormwater detention system for new public facilities (\$208,000) and to help cover a large unexpected stormwater repair on Wedgewood Court (\$150,000). If these fund balance appropriations are removed, FY 20-21 budgeted revenues increase by \$15,000 (3%). However, if fund balance appropriations are removed, FY 20-21 revenues decrease by \$12,756 (2.4%) from FY 19-20 projected revenues. This is largely due to a budgeted decrease in storm water tax revenues to maintain a conservative fiscal posture, especially during the ongoing COVID-19 pandemic.

In FY 19-20, the Town budgeted for proactive preventative services including street sweeping and having a vacuum truck service to keep our stormwater basins clear of debris. In FY 20-21, expenditures for these proactive preventative services are also included. While there will always be stormwater problems that we must reactively respond to, it is also important for the Town to continue to invest resources in proactive preventative measures. Being proactive is more cost-efficient than just responding to issues when the Town receives a complaint and increases the likelihood the Town can address stormwater issues before they grow larger and cause a proportionally greater negative impact.

Regarding Stormwater fund balance levels, the Town's historic goal has been to maintain fund balance reserves at a minimum of \$1,000,000 to address unexpected stormwater projects. The rationale behind carrying such a significant level of reserves is that unexpected stormwater repairs have the potential to be very expensive. If multiple unexpectedly large projects happened in a single year, the Town would need the capacity to fund these unexpected repairs while continuing to address the more common stormwater repairs that are typical on an annual basis. If the Town did not have sufficient reserves to cover these costs, the Town would need to borrow money or choose not to make needed repairs. As of March 31, 2020, the Stormwater fund balance is at \$1,527,290.

The following graph shows recent revenue and expenditure trends:



Note: FY2020 - Projected actual revenues FY2021 - Proposed budgeted revenues

CAPITAL PROJECT FUNDS

Potter/Pleasant Plains Improvements:

In partnership with the N.C. Department of Transportation ("NCDOT") and Union County, the Town has been working for years to expedite needed improvements to the intersection of Potter Road and Pleasant Plains Road using a mix of local and State/Federal funds. These improvements include widening Pleasant Plains Road from east of Aurora Boulevard to west of Lakewood Drive, widening Potter Road from Azteca Drive to Old Monroe Road, and providing water and sewer improvements along Potter Road to Monroe Road.

The total budget for the project is \$3,500,000, with \$1,770,653 spent on right-of-way acquisition and engineering design services completed thus far. In FY 19-20, the Town was reimbursed \$1,215,505 from NCDOT and Union County for work already completed. With right-of-way acquisition complete and the anticipated completion of utility movements in the coming weeks, the Town had planned to bid out the project soon in hopes of beginning construction in Fall 2020.

However, the COVID-19 pandemic brought about a sharp decline in NCDOT's revenues and caused the department to fall below the statutorily mandated cash floor of \$293 million. According to state law, once NCDOT falls below the cash floor, it can no longer enter into new contracts that spend money on transportation projects. Additionally, NCDOT leadership has advised the Town that it is not able to issue a letter of concurrence for awarding a construction contract for this project until the DOT is above its mandated cash floor. As such, NCDOT leadership has advised that the Town would be taking a risk that the Town might not get reimbursement for this project if the Town were to award a construction contract without a letter of concurrence from NCDOT. Staff will continue to communicate with NCDOT to ensure the Town is operating using the most updated information and the State is aware of our concerns.

If the Town chooses to move forward with this project, the proposal includes \$1,700,000 for construction costs. Please note that this \$1,700,000 is an estimate and the actual construction amount will be based on bids actually received as part of the required competitive bidding process.

New Town Hall and Public Works Facilities:

In February 2019, the Town adopted a Capital Project Ordinance which created the Capital Project Fund for the new Town Hall and Public Works facilities. The total budget for construction and furnishing for the new buildings is \$3,441,600 and the project is expected to be completed within budget. To help fund this project, the Town took out a loan for \$2,918,000 with a 10-year term at an interest rate of 3.45%. The Town's previously stated long-term plan to paying off these debt obligations is, for the first several years, to pay the annual debt service principal from fund balance reserves while using annual funds to pay the annual interest. Once reimbursement funds are received from the Potter/Pleasant Plains project, the Town will use these funds to pay off a large amount of this debt service.

This project is substantially completed, and it is possible that the Town may be able to close out the fund by June 30, 2020. The only outstanding issue is making the Council dais a little larger to ensure everyone can work functionally. Notably, the debt related to this project has been

transferred from the capital project fund to the General Fund and therefore, no further costs related to this project are budgeted for FY20-21.

Attached to this Budget Message are the:

FY 2020-21 Proposed Budget Ordinance FY 2020-21 Fee Schedule FY 2020-21 Line Item Budget

Respectfully submitted this is the 1st day of June 2020.

M. Alexander Sewell, Esq.

Town Manager

TOWN OF STALLINGS 2020-2021 BUDGET ORDINANCE

SECTION 1. The following amounts are hereby appropriated for the operation of the Town's government and its activities for the fiscal year beginning July 1, 2020 and ending June 30, 2021:

GENERAL FUND	\$6,905,400
APPROPRIATED GENERAL FUND BALANCE	2,091,800
STORM WATER FUND	515,500
TOTAL	\$9,512,700

SECTION 2. That for the said fiscal year there is hereby appropriated out of the following categories:

General Fund	
Public Safety	\$2,595,500
General Government	1,227,500
Sanitation	1,020,000
Transportation	733,200
Cultural and Recreational	688,700
Economic and Physical Development	346,600
Debt Service	379,900
Public Works	305,700
Council Discretionary	100
·	\$7,297,200
Transfer to Pleasant Plains/Potter Road Project Fund	\$1,700,000
Total Appropriations – General Fund	\$8,997,200
Storm Water Fund	
General Expenses	\$515,500
1	
Total Appropriations – Storm Water Fund	\$515,500

SECTION 3. It is estimated that the following revenues will be available during the fiscal year beginning on July 1, 2020 and ending June 30, 2021 to meet the appropriations shown in Section 2 according to the following summary and schedules.

Category	
Ad Valorem Taxes, 2020-2021	\$3,626,000
Local Option Sales Tax	1,252,000
Utility Franchise Tax	802,000
Powell Bill	400,000
Motor Vehicle Taxes, 2020-2021	384,000
Investment Earnings	126,000
Beer and Wine Tax	70,000
Zoning Fees	65,000
Traffic Impact Analysis Fees	60,000
Fees in Lieu of Park Land	45,000
Taxes (ad valorem and motor vehicle), prior years	16,000
Solid Waste Disposal Tax	11,800
Rental Property	10,200
Gross Vehicle Rental	8,500
Park Rental Fees	7,000
Other Miscellaneous Revenue	7,000
Interest/Penalties/Fees on delinquent taxes and listings	6,500
Police Report Fees	3,100
Stallings Fest (vendor fees) and Program Fees	2,900
Nuisance Abatement and Civil Citations	2,400
Appropriated General Fund Balance	2,091,800
Total General Fund Revenues	\$8,997,200
Storm Water Fees	515,000
Storm Water Interest	500
Total Revenues	\$9,512,700
SECTION 4. The following amounts are hereby appropriated in the Pleasant Plains and Potter Road Project fund for the fiscal year be and ending June 30, 2021:	
Capital Outlay	1,695,000
Testing/Geotechnical	5,000
Total Expense	\$1,700,000

It is estimated that the following revenues will be available in the Capital Project – Pleasant Plains and Potter Road Project fund for the fiscal year beginning July 1, 2020 and ending June 30, 2021:

Appropriation from General Fund	\$1,700,000
Total Revenue	\$1,700,000

SECTION 5.

- a) There is hereby levied for the fiscal year ending June 30, 2020 a tax rate of \$0.215 per one hundred dollars (\$100.00) valuation of taxable property as listed for taxes as of January 2020 for the purpose of raising the revenue for property taxes as set forth in the attached schedule of estimates of revenues and in order to finance the foregoing appropriations. Such rate is based on an estimated total appraised valuation of property for the purpose of taxation of \$1,902,922,088 at an estimated rate of collection of ninety-nine percent (98.5%).
- b) There is hereby established a Storm Water Rate Schedule for the purpose of raising revenue to fund the Storm Water program:

Residential \$46.00/year Non-residential (per ERU, which equals 2,060 square feet) \$33.00/ERU/year

- c) The fees for park rentals, civil citations, zoning permits and other miscellaneous items with the Cultural and Recreational, Code Enforcement, Economic and Physical Development, and other Town departments will be in accordance to the attached schedules and effective July 1, 2020.
- d) Any fee not listed specifically herein is officially set at the rate designated by the most recent Town Council decision on the matter.

SECTION 6. The Budget Officer shall be authorized to reallocate departmental appropriations among the various objects of expenditures as deemed necessary.

SECTION 7. That before any portion of any contingency appropriation is expended, the Town Council must by resolution authorize such expenditure.

SECTION 8. Copies of this Ordinance shall be furnished to the Town Clerk to be kept on file for direction in the disbursement of funds.

SECTION 9. This ordinance shall be effective upon its adoption.

ADOPTED this the	_ day of June, 2020.
Wyatt Dunn, Mayor	
Attested:	
Erinn Nichols, Deputy Tov	wn Manager/Town Clerk

Stallings	2019-2020	2020-2021
Line Item Budget FY2020-2021	Budget	Budget
10 General Fund		
REVENUE:		
10-00-3197-100 Taxes Ad Valorem - Current Year	3,625,500	3,626,000
10-00-3198-118 Taxes Ad Valorem 17-18	-	-
10-00-3198-119 Taxes Ad Valorem 18-19	-	-
10-00-3198-120 Taxes Ad Valorem 19-20	12,000	4,000
10-00-3198-800 Taxes Ad Valorem Refunds	-	-
10-00-3220-310 Solid Waste Disposal Tax	11,200	11,800
10-00-3231-231 Sales and Use Tax	1,260,000	1,252,000
10-00-3272-220 Gross Vehicle Rental Tax	38,000	8,500
10-00-3280-100 Motor Vehicle Tax - Current Year	385,000	384,000
10-00-3280-200 Motor Vehicle Tax - Prior Years	10,000	12,000
10-00-3316-300 Powell Bill Allocation	400,000	400,000
10-00-3322-200 Beer and Wine Tax	70,000	70,000
10-00-3324-200 Franchise and Utility Tax	810,000	802,000
10-00-3831-800 Investment Earnings - General Fund	95,000	120,000
10-00-3831-801 Investment Earnings - Powell Bill	8,000	6,000
10-00-3831-804 Interest	8,000	6,500
10-00-3834-800 Civic Building Rent	-	10.200
10-00-3834-810 Rental Property Rent 10-00-3835-800 Sale of Surplus Property	-	10,200
10-00-3839-800 Miscellaneous Revenue	2,000	6,000
10-00-3839-801 Fees	-	-
10-00-3839-802 Online CC Fees	500	1,000
10-00-3839-804 Donations/Contributions	-	-
10-00-3839-806 Insurance Proceeds	-	-
10-00-3839-807 Admin Fees from Fines & Forfeitures	-	-
10-00-3839-808 Fees in Lieu of Park Land	-	45,000
10-00-3910-900 Proceeds from long Term Debt	-	-
10-10-3317-200 Unauthorized Substances	-	-
10-10-3317-300 Forfeiture - Dept. of Justice	-	-
10-10-3317-400 Forfeiture - Dept. of Treasury	-	-

Stallings	2019-2020	2020-2021
Line Item Budget FY2020-2021	Budget	Budget
10-10-3317-500 Dept. of Treasury Reimbursement	-	-
10-10-3430-300 Governor's Hwy Safety Program	_	_
10-10-3430-310 Governor's Crime Commission Grant	_	_
10-10-3430-320 DOJ Bulletproof Vest Grant	_	-
10-10-3839-410 Police Report Fees	3,000	3,100
10-10-3839-430 Miscellaneous PD Revenue	-	-
10-10-3839-806 Insurance Proceeds	-	-
10-20-3430-400 TIA Revenue - Development Fee	120,000	60,000
10-20-3430-804 Transportation Contributions	1,596,747	-
10-40-3491-400 Zoning Fees	85,000	65,000
10-40-3491-403 Nuisance Abatement Fees		1,200
10-40-3491-405 Civil Citations	1,000	1,200
10-40-3600-300 Grant Revenue	_	_
10-80-3834-800 Park Property Rent	12,000	7,000
10-80-3839-803 Event Revenue	-	600
10-80-3839-804 Stallings Fest	1,800	1,500
10-80-3839-807 Program Revenue	2,000	800
10-80-3839-808 Miscellaneous Revenue	-	-
10-99-3991-600 Fund Balance Appropriation	718,600	366,800
10-99-3991-600 Fund Bal Approp - Fund 41 Potter Rd Cap Proj	1,700,000	1,700,000
10-99-3991-600 Fund Bal Approp - Fund 42 NTH & PW Cap Project		1,700,000
10-99-3991-610 Fund Balance Approp - Powell Bill	291,800	-
	-	_
10-99-3991-620 Fund Balance Approp Drug Forfeiture	25,000	25,000
TOTAL REVENUE	11,292,147	8,997,200
EVOCALDITUDES CHAMADY		
EXPENDITURES SUMMARY:		
Combined Lines	2 400 700	2.500.000
Salaries and Wages	2,498,780	2,569,980
Separation Allowances	48,900	44,340
Supplemental Retirement 401(k)	121,840	128,059
Council/Board Member Salary	62,400	54,600
Employer Portion PR Taxes	189,928	203,760
Retirement Contribution	229,190	271,346

Stallings	2019-2020	2020-2021
Line Item Budget FY2020-2021	Budget	Budget
Health Insurance	343,200	360,000
Unemployment Compensation Worker's Compensation Training	3,500 72,500 37,150	- 61,390 41,000
Legal	89,500	83,000
Office Supplies Outside Services Travel Telephone Utilities Insurance - Property/General Liability/Auto Miscellaneous	22,600 335,800 24,900 41,080 179,000 66,400 20,500	30,100 254,770 29,400 42,250 192,500 66,800 21,660 3,953,190
EXPENDITURES BY DEPARTMENT:		
00 General Government		
10-00-4110-000 Salaries - Elected Officials 10-00-4110-009 Employer Portion of PR Taxes	36,600 2,800	36,600 2,800
10-00-4120-000 Salaries and Wages - Regular	387,000	398,500
10-00-4120-003 Car Stipend - Town Manager 10-00-4120-007 Supplemental Retirement (401k)	6,000 19,360	5,460 19,844
10-00-4120-008 Board Member Salary	9,000	3,600
10-00-4120-009 Employer Portion PR Taxes	30,770	30,770
10-00-4120-010 Retirement Contribution	35,030	40,926
10-00-4120-011 Health Insurance	40,800	42,000
10-00-4120-013 Unemployment Compensation 10-00-4120-014 Worker's Compensation	- 1,110	- 900
10-00-4120-015 Employee Health and Wellness	5,000	5,000
10-00-4120-016 Uniforms	1,500	1,500

Stallings	2019-2020	2020-2021
Line Item Budget FY2020-2021	Budget	Budget
10-00-4120-017 Training		
10-00-4120-017 Haming	20,000	20,000
10-00-4120-018 Audit/Accounting	20,200	20,900
10-00-4120-019 Legal Fees	60,500	50,000
10-00-4120-020 Medical Expense - New Hire/Drug Testing	500	1,200
10-00-4120-021 Supplies/Materials	8,400	10,000
10-00-4120-022 Meetings/Events	11,000	12,500
10-00-4120-023 Dues/Subscriptions/Pub	25,000	26,000
10-00-4120-024 Buildings and Grounds	-	-
10-00-4120-025 Vehicle Maintenance	1,500	1,200
10-00-4120-026 Office Supplies	12,600	18,000
10-00-4120-027 Postage	18,500	18,500
10-00-4120-028 Bank Charges	1,200	2,400
10-00-4120-029 Inventory/Equipment	5,000	5,000
10-00-4120-030 Computer and Related	99,200	100,000
10-00-4120-031 Travel/Mileage	9,400	9,400
10-00-4120-032 Telephone	16,500	18,000
10-00-4120-033 Utilities	37,000	42,000
10-00-4120-034 Historical Signage	-	6,000
10-00-4120-035 Repairs/Maint (Equipment)	-	500
10-00-4120-036 Fuel	900	900
10-00-4120-037 Advertising	5,000	5,000
10-00-4120-039 Outside Services	39,400	85,000
10-00-4120-040 Tax Collection Fees	72,000	71,000
10-00-4120-042 Equipment Rental	16,500	16,000

Stallings	2019-2020	2020-2021
Line Item Budget FY2020-2021	Budget	Budget
10-00-4120-045 Insurance	28,700	28,700
10-00-4120-048 Employee Morale	-	3,600
10-00-4120-049 Miscellaneous	5,000	12,000
10-00-4120-050 Licenses and Fees	-	-
10-00-4120-093 Codify Ordinances	2,700	2,700
10-00-4120-094 Public Relations/Employee Recognitions	15,500	10,000
10-00-4120-097 Management Contingency	20,000	20,000
10-00-4170-039 Election	13,330	-
10-00-4120-080 Penalties and Interest	-	-
10-00-4120-099 Capital Outlay	392,100	23,100
00 General Government	1,532,600	1,227,500
Change from Prior Yr Budget		(305,100)
10 Public Safety		
10-10-4310-000 Salaries & Wages - Regular	1,474,210	1,494,400
10-10-4310-001 Salaries & Wages - Overtime	15,000	17,500
10-10-4310-004 Separation Allowance - LE	48,900	44,340
10-10-4310-006 Supplemental Retirement - LE (401k)	64,870	70,770
10-10-4310-007 Supplemental Retirement (401k)	8,810	4,790
10-10-4310-008 Board Member Salary	3,000	3,000
10-10-4310-009 Employer Portion PR Taxes	117,930	119,270
10-10-4310-010 Retirement Contributions	141,920	163,270
10-10-4310-011 Health Insurance	220,800	225,600
10-10-4310-013 Unemployment Compensation	3,000	3,000
10-10-4310-014 Worker's Compensation	55,170	43,440
10-10-4310-015 Employee Health and Wellness	-	1,000
10-10-4310-016 Uniforms	15,000	17,150
	2,110	.,
10-10-4310-017 Training	4,000	6,000
10-10-4310-019 Legal Fees	7,500	9,000

Stallings	2019-2020	2020-2021
Line Item Budget FY2020-2021	Budget	Budget
10-10-4310-020 Medical/New Hire Expenses	2 000	2,000
10-10-4310-021 Supplies/Materials	2,000	3,000 3,000
• •	3,000 5,000	6,000
10-10-4310-022 Meetings/Events	5,000	
10-10-4310-023 Dues/Subscriptions/Pub	800	1,100
10-10-4310-024 Buildings and Grounds	2,000	2,000
10-10-4310-025 Vehicle Maintenance	34,500	34,500
10-10-4310-026 Office Supplies	6,000	6,000
10-10-4310-027 Postage	400	400
10-10-4310-029 Inventory/Equipment	15,000	15,000
10-10-4310-030 Computer and Related	7,620	21,100
10-10-4310-031 Travel	5,500	5,500
10-10-4310-032 Telephone/Communications	19,020	17,000
10-10-4310-035 Repairs/Maintenance - Equipment	9,650	9,700
10-10-4310-036 Fuel	57,000	60,000
10-10-4310-038 Guns and Ammunition	5,000	5,000
10-10-4310-039 Outside Services	5,000	14,570
10-10-4310-040 Crime Lab Expense	10,000	10,000
10-10-4310-042 Equipment Rental	4,500	6,100
10-10-4310-043 Vehicle Purchase	115,000	77,000
10-10-4310-044 Investigation Expense	5,000	5,000

Stallings	2019-2020	2020-2021
Line Item Budget FY2020-2021	Budget	Budget
10-10-4310-045 Insurance	21 000	21,000
10-10-4310-047 Fundraising Expense	31,000	31,000 -
10-10-4310-049 Miscellaneous	5,000	F 000
10-10-4310-060 K-9 Unit	10,000	5,000 10,000
10-10-4310-097 Contingency		
10-10-4310-125 Vehicle Maintenance - Ins Reimbursed	-	-
10-10-8120-099 Capital Outlay	2,538,100	2,570,500
Change from Prior Yr Budget	2,555,255	2,570,500
Governor's Highway Safety Program - Expenses		
10-10-4410-070 DOJ-Bullet Proof Vest Grant	-	-
10-10-4410-090 Grant Expense - GCC	-	-
10-10-4420-030 Department of Justice 10-10-4420-040 Department of Treasury	25,000	- 25,000
·		
10 Public Safety	2,563,100	2,595,500 32,400
20 Transportation		
4510 Streets and Highways		
10-20-4510-000 Salaries and Wages	77,620	77,450
10-20-4510-007 Supplemental Retirement (401K)	3,845	3,825
10-20-4510-008 Board Member Salary	1,800	1,800
10-20-4510-009 Employer's Portion of PR taxes	6,070	6,090
10-20-4510-010 Retirement Contribution	7,030	7,950
10-20-4510-011 Health Insurance	8,400	8,400
10-20-4510-013 Unemployment Compensation	-	-
10-20-4510-014 Workers Compensation 10-20-4510-016 Uniforms	1,160 300	1,460
	500	-
10-20-4510-017 Training	2,000	2,000

Stallings	2019-2020	2020-2021
Line Item Budget FY2020-2021	Budget	Budget
10-20-4510-021 Supplies/Materials	100	600
10-20-4510-023 Dues Subscriptions Memberships	5,325	5,325
10-20-4510-025 Vehicle Maintenance	750	500
10-20-4510-026 Office Supplies	1,200	600
10-20-4510-029 Inventory/Equipment	500	-
10-20-4510-030 Computer and related	4,500	4,000
10-20-4510-031 Travel	3,000	3,000
10-20-4510-032 Telephone	700	600
10-20-4510-033 Utilities		
	111,500	111,500
10-20-4510-034 Signage	35,000	25,000
10-20-4510-036 Fuel	500	600
10-20-4510-039 Outside Services	3,400	3,900
10-20-4510-043 Vehicle Purchase	-	-
10-20-4510-045 Insurance	400	300
10-20-4510-049 Miscellaneous	1,000	800
10-20-4510-061 Engineering/Inspections	5,000	5,000
10-20-4510-062 Paving/Resurfacing	-	-
10-20-4510-066 Traffic Control	1,946,747	-
10-20-4510-069 Sidewalks	-	-
10-20-4510-070 TIA Consulting	120,000	60,000
10-20-4510-097 Transportation Study/Plan	10,000	2,500
10-20-4510-099 Capital Outlay	-	-
4510 Streets & Highways	2,357,847	333,200
Change from Prior Yr Budget 4610 Powell Bill		
10-20-4610-060 Powell - Right of Way	-	-
10-20-4610-061 Powell - Inspections/Engineering	-	-
10-20-4610-062 Powell - Paving/Resurfacing	375,000	320,000
10-20-4610-063 Powell - Maintenance	-	-
10-20-4610-066 Powell - Traffic Control	-	-
10-20-4610-069 Powell - Sidewalks	25,000	80,000
4610 Powell Bill	400,000	400,000
20 Transportation	2,757,847	733,200

Otallings	2019-2020	2020-2021
Stallings	2019-2020	2020-2021
Line Item Budget FY2020-2021	Budget	Budget
Change from Prior Yr Budget	811,100	2,024,647
30 Environmental Protection		
10-30-4710-039 Sanitation	000 600	1 020 000
10-30-4710-049 Yard Waste	999,600	1,020,000 -
30 Environmental Protection	999,600	1,020,000
Change from Prior Yr Budget	-	2.04%
40 Economic and Physical Development		
10-40-4910-000 Salaries and Wages - Regular	175,500	181,370
10-40-4910-007 Supplemental Retirement (401k)	8,730	9,080
10-40-4910-008 Board Member Salary	6,000	2.600
10-40-4910-009 Employer Portion of PR Taxes	13,890	3,600 14,150
10-40-4910-010 Retirement Contributions	15,880	18,610
10-40-4910-011 Health Insurance	24,000	25,200
10-40-4910-013 Unemployment Contribution	-	-
10-40-4910-014 Worker's Compensation	2,550	1,840
10-40-4910-017 Training	5,500	6,000
10-40-4910-019 Legal	21,500	24,000
10-40-4910-021 Supplies/Materials	2,000	2,000
10-40-4910-022 Meetings/Events	2,000	2,000
10-40-4910-025 Vehicle Maintenance	2,850	2,850
10-40-4910-026 Office Supplies	1,500	1,000
10-40-4910-029 Inventory/Equipment	1,200	1,200

Stallings	2019-2020	2020-2021
Line Item Budget FY2020-2021	Budget	Budget
10-40-4910-030 Computer Related	3,000	5,000
10-40-4910-031 Travel	3,500	3,500
10-40-4910-032 Telephone	1,800	2,200
10-40-4910-036 Fuel	2,000	2,000
10-40-4910-037 Advertising	2,500	3,000
10-40-4910-039 Outside Services	49,500	9,300
10-40-4910-043 Vehicle Purchase	-	-
10-40-4910-045 Insurance (Vehicle)	1,200	1,200
10-40-4910-047 Nuisance Abatement/Code Enforcement	5,000	5,000
10-40-4910-049 Miscellaneous	2,500	2,500
10-40-4910-060 Town Beautification	25,000	20,000
40 Economic and Physical Development	379,100	346,600
Change from Prior Yr Budget		(32,500)
60 Debt Service		(32,300)
10-60-9110-000 Debt Service	-	-
10-60-9110-075 Note Principal	-	291,800
10-60-9110-076 Interest on Note	-	88,100
60 Debt Service	-	379,900
70 Public Works		
10-70-4570-000 Salaries and Wages - Regular	128,830	93,640
10-70-4570-007 Supplemental Retirement (401k)	4,480	4,670
10-70-4570-009 Employer Portion PR Taxes	9,800	7,160
10-70-4570-010 Retirement Contribution		
	8,110	9,640

Stallings	2019-2020	2020-2021
Line Item Budget FY2020-2021	Budget	Budget
10-70-4570-011 Health Insurance	16 900	16 900
10-70-4570-014 Worker's Compensation	16,800 6,540	16,800 6,190
10-70-4570-016 Uniforms	2,000	1,200
10-70-4570-017 Training		
	2,000	2,000
10-70-4570-021 Supplies/Materials	4,500	4,500
10-70-4570-023 Dues/Subscriptions/Pub	400	400
10-70-4570-024 Buildings and Grounds - Gen Govt	22,000	10,200
10 70 4570 025 Vahiala Maintanana		
10-70-4570-025 Vehicle Maintenance	7,500	4,800
10-70-4570-026 Office Supplies	1,500	1,500
	,	
10-70-4570-029 Inventory/Equipment		
10 70 4370 023 inventory, Equipment		
10.70.4570.000 Const. London Bulletin	40,000	37,000
10-70-4570-030 Computer and Related	400 2,000	400 2,000
10-70-4570-031 Travel/Mileage	2,000	2,000
L0-70-4570-032 Telephone	2,640	2,500
10-70-4570-033 Utilities	9,000	9,000
LO-70-4570-035 Repairs/Maint (Equipment)	2,000	2,000
.0-70-4570-036 Fuel	2,000	3,500
.0-70-4570-039 Outside Services	24,000	21,000
10-70-4570-042 Equipment Rental	1,000	1,000
10-70-4570-043 Vehicle Purchase	_,	-
.0-70-4570-045 Insurance	1,600	1,600
L0-70-4570-049 Miscellaneous	1,000	1,000
10-70-4570-099 Capital Outlay	40,000	62,000
70 Public Works	340,100	305,700
Change from Prior Yr Budget		(34,400
FY2020 FINAL Budget Page 1	1 of 15 EV 20_21	Proposed Line Itar

Stallings	2019-2020	2020-2021
Line Item Budget FY2020-2021	Budget	Budget
80 Cultural and Recreation		
80 Cultural and Recreation		
10-80-6130-000 Salaries and Wages - Regular	157,000	224,210
10-80-6130-007 Supplemental Retirement (401k)	7,880	11,200
10-80-6130-008 Board Member Salary	4,200	4,200
10-80-6130-009 Employer Portion of PR Taxes	12,330	17,430
10-80-6130-010 Retirement Contributions	14,190	23,000
10-80-6130-011 Health Insurance	24,000	33,600
10-80-6130-013 Unemployment	500	1,200
10-80-6130-014 Worker's Compensation	5,060	6,100
10-80-6130-016 Uniforms	1,000	1,000
10-80-6130-017 Training	3,650	5,000
10-80-6130-020 New Hire Cost/Random Drug Testing	100	-
10-80-6130-021 Supplies and Materials	3,000	4,800
10-80-6130-022 Meetings	-	2,400
10-80-6130-023 Dues/Subscriptions/Pub	1,970	2,500
10-80-6130-024 Buildings and Grounds	24,500	33,000
10-80-6130-025 Vehicle Maintenance	1,000	1,200
10-80-6130-026 Office Supplies	1,800	3,000
10-80-6130-029 Inventory/Equipment	43,500	36,000
10-80-6130-030 Computer and related	5,300	4,500
10-80-6130-031 Travel	3,000	6,000
10-80-6130-032 Telephone	1,920	1,950

Stallings	2019-2020	2020-2021
Line Item Budget FY2020-2021	Budget	Budget
10-80-6130-033 Utilities	32,000	30,000
10-80-6130-035 Repairs/Maint Equipment	36,500	30,000
10-80-6130-036 Fuel	1,000	800
10-80-6130-037 Advertising	6,000	3,750
10-80-6130-039 Outside Services	84,500	58,500
10-80-6130-042 Equipment Rental	7,200	3,000
10-80-6130-045 Property Insurance	3,500	4,000
10-80-6130-049 Miscellaneous	500	360
10-80-6130-080 Grant Expense	-	-
10-80-6130-081 Recreation Programming	8,000	13,000
10-80-6130-090 Park Events	84,500	70,000
10-80-6130-097 Management Contingency	5,000	3,000
10-80-6130-099 Capital Outlay	27,000	50,000
80 Cultural and Recreation	611,600	688,700
Change from Prior Yr Budget		77,100
10-99-9840-096 Transfer to Capital Project Fund	-	-
10-99-9840-097 Transfer to Cap Proj Fund - Potter Rd Pleasant Plains	1 700 000	1,700,000
10-99-9840-098 Transfer to Cap Proj Fund - NTH & PW Bldg.	1,700,000 390,050	- 1,700,000
10-99-9910-097 Contingency	18,150	100
Proposed to cover Budget Amendments within Depts	-,	-
TOTAL EXPENDITURE	11,292,147	8,997,200
	7,237,200	7,005,300
41 Streetscape/Pleasant Plains Improvement (Capital Project)	7,737,700	7,520,800
REVENUE:		

Stallings	2019-2020	2020-2021
Line Item Budget FY2020-2021	Budget	Budget
41-00-3839-430 Transfer from Current Year Revenues	-	-
41-00-3984-097 Transfer from General Fund	1,700,000	1,700,000
TOTAL REVENUE	1,700,000	1,700,000
EXPENDITURE:		
41-85-8170-058 Capital Outlay - Bldgs/Structures	1,695,000	1,675,000
41-85-8170-061 Engineering/Architecture	-	5,000
41-85-8170-087 Testing and Geotechnical	5,000	20,000
41-85-8170-088 Right of Way Acquisition		-
TOTAL EXPENDITURE	1,700,000	1,700,000
42 New Town Hall and Public Works Buildings (Capital Project)	Will not need in	2021
REVENUE:		
42-00-3839-430 Transfer from Currently Year Revenue	98,250	-
42-00-3990-097 Transfer in From General Fund	291,800	-
Proceeds from LT Debt - Capital Project Fund Appropriation Storm Water Fund Appropriation	1,750,550 208,000	
42-00-3831-804 Interest	200,000	-
TOTAL REVENUE	2,348,600	-
EXPENDITURE:		
42-90-8190-019 Legal	-	-
42-90-8190-028 Bank Fees 42-90-8190-058 Capital Outlay - Construction Costs	1,958,550	-
42-90-8190-058 Capital Outlay - Construction Costs	1,558,550	_
42-90-8190-075 Note Principal	291,800	-
42-90-8190-076 Capitalized Interest on Note	98,250	-
42-90-8190-049 Miscellaneous	-	-
42-90-8190-086 Site Preparation	-	-
42-90-8190-087 Testing and Geotechnical	-	-
42-90-8190-099 Capital Outlay - Furniture	-	-
	2,348,600	-
67 Storm Water Fund		
REVENUE:		
67-11-3197-100 Storm Water Tax - Current	500,000	515,000
67-11-3831-800 Investment Earnings	[-	-
67-11-3831-804 Interest	500	500
67-11-3839-900 SW Fund Appropriated Fund Balance	208,000	-

Stallings	2019-2020	2020-2021
Line Item Budget FY2020-2021	Budget	Budget
67-11-3991-600 SW Appropriated Fund Balance	150,000	-
TOTAL REVENUE	858,500	515,500
		,
EXPENDITURE:		
67-97-7510-000 Salaries and Wages - Regular	77,620	77,450
67-97-7510-007 Supplemental Retirement (401K)	3,865	3,880
67-97-7510-008 Board Member Salary	1,800	1,800
67-97-7510-009 Employer Portion PR tax	6,060	6,090
67-97-7510-010 Retirement Contribution	7,030	7,950
67-97-7510-011 Health Insurance	8,400	8,400
67-97-7510-013 Workers Compensation	910	1,460
67-97-7510-013 Workers Compensation 67-97-7510-023 Dues/Subscriptions/Public	1,200	1,200
67-97-7510-024 Repairs/Maintenance - Minor	90,000	90,000
67-97-7510-029 Inventory/Equipment	6,500	2,000
67-97-7510-035 Repairs/Maintenance - Major	331,090	216,540
or or research repaired manager	552,555	
67-97-7510-039 Outside Services		
	90,000	90,000
67-97-7510-030 Tax Collection Services	25,025	7,730
67-97-7510-049 Miscellaneous	1,000	- [
67-97-7510-061 Engineering/Inspections	_	1,000
67-99-7510-099 Transfer to Capital Project Fund	208,000	-
TOTAL EXPENDITURE	858,500	515,500
Total EXPENDITURES	16,199,247	11,212,700



Town of

Stallings

FY 20-21 Fee Schedule

LAND DEVELOPMENT FEES						
Residential						
Concept Plan Review	\$500.00					
Major Subdivision Preliminary Review						
0 to 10 acres	\$2,000.00 plus \$350.00 for each acre or portion thereof					
10+ acres	\$2,500.00 plus \$350.00 for each acre or portion thereof					
Minor Subdivision Review						
Up to 5 lots created	\$50 for first lot plus \$100.00 for each additional lot					
Final Subdivision Plat Review						
Per Map	\$275.00 plus \$50 per lot					
Revisions						
Minor (5 lots or less)	\$200.00					
Major (more than 5 lots)	\$500.00					
Excessive	1/3 of total review cost					
Storm Water Review Fees						
Surcharge per on site detention facility	\$500.00					
Appeal of PCSWO	\$100.00					
Commercial, Industrial or Non-Residenti	ial Plan Review					
New Construction						
0 to 10 acres	\$2,000.00 plus \$350.00 for each acre or portion thereof					
10+ acres	\$2,500.00 plus \$350.00 for each acre or portion thereof					
Expansion						
Less than 1 acre only	\$500.00					
Revisions						
Minor	\$200.00					
Major	\$500.00					
Excessive	\$1/3 of total review fee					

ZONING FEES	
Board of Adjustment Request	
Appeal Request	\$150.00
Variance Request	\$300.00
Planning Board Request	
Zoning Map Amendment - Conventional	
Less than 2 acres	\$150.00
2-10 acres	\$300.00
Greater than 10 acres	\$900.00
Zoning Map Amendment – Conditional Zoning	
Less than 2 acres	\$300.00
2-10 acres	\$600.00

Town of

Stallings

FY 20-21 Fee Schedule

ZONING FEES, continued	
Greater than 10 acres	\$1,200.00
Conditional Use Permit Request	\$300.00
Zoning Text Amendment - UDO	\$500.00
Administrative Request	
Zoning Permit	
New Construction	\$75.00
Accessory Structure, Additions, Interior Upfit	\$50.00
Use Permit	\$50.00
Certificate of Zoning Compliance	
Residential – New Construction	\$100.00
Residential – Accessory Structures/Additions	\$50.00
Commercial	\$150.00
Letter of Zoning Compliance	\$50.00
Sign Permit	
Permanent	\$50.00
Temporary Banner	\$15.00
Development Agreement	\$6,750.00
Temporary Use Permit	\$50.00
Miscellaneous Fees	
Demolition Permit	\$50.00
Traffic Impact Analysis Review Fee	\$5 per AM and PM peak period generated by the site
Annexation Fee (Voluntary)	\$300.00
Driveway Permit	\$100.00
Ordinance/Maps/Copies	
Copying of UDO	\$50.00
Maps (color)	
A Size (8.5 X 11)	\$1.00
B Size (11 x 17)	\$5.00
C Size (17 x 22)	\$10.00
D Size (22 x 34)	\$15.00
E Size (34 x 44)	\$20.00
Custom Maps	\$35.00 per hour rounded to ¼ hour
Copies	\$.10 per page
Audio CD of Meeting	\$1.00
Returned Check Fee	\$25.00

Any fee not listed specifically herein is officially set at the rate designated by the most recent Town Council decision on the matter.



Town of Stallings FY 20-21 Fee Schedule

Park Rental Fees								
1 at K Kentai Fees	Resident	Non-Resident						
Shelter A	\$30 / \$30 Deposit	\$50 / \$50 Deposit						
Shelter D / Heath Guion Shelter	\$50 / \$50 Deposit	\$70 / \$70 Deposit						
Picnic Pods								
Major Major		\$20 / \$20 Deposit \$30 / \$30 Deposit \$500.00						
Excessive	\$1/3 of total review fee	_						
BACCSSIVC	\$1/3 of total review fee	<u>.</u>						
Park Staff Fee for Large Reservation	6							
I alk Stall Fee for Large Reservation	5	Charge per hour						
		Charge per nour						
Hourly Basis	\$15.00 per staff membe	\$15.00 per staff member per hour						
Vendor Fees for Events								
Vendor Fees for Events								
Stallings Fest 2019 Business and Craft Vendor	\$35.00							
Stallings Fest 2019	\$35.00 \$50.00							
Stallings Fest 2019 Business and Craft Vendor	\$50.00	Two Night Event						
Stallings Fest 2019 Business and Craft Vendor Food and Dessert Vendor		Two Night Event						
Stallings Fest 2019 Business and Craft Vendor Food and Dessert Vendor Summer Series 2020	\$50.00 One Night Event							
Stallings Fest 2019 Business and Craft Vendor Food and Dessert Vendor Summer Series 2020 Food Vendor	\$50.00 One Night Event \$50.00	\$50.00						
Stallings Fest 2019 Business and Craft Vendor Food and Dessert Vendor Summer Series 2020 Food Vendor Dessert Vendor	\$50.00 One Night Event \$50.00	\$50.00						

CODE ENFORCEMENT FEES					
Per Violation	\$100.00 per code violation				

POLICE DEPARTMENT FEES	
Fingerprint Card	\$5.00 for each card - 1st card free to Stallings Residents
Report Copies	No charge for reports only a few pages in length. The Town's per page fee may apply for large printing requests.

Any fee not listed specifically herein is officially set at the rate designated by the most recent Town Council decision on the matter.

Capital Maintenance and Infrastructure Improvement Plan

Updated 6/1/2020 Adopted by Council on \$XX,XXX Costs are accounted for in Budget (already appropriated)

\$XX,XXX Estimated cost not included in Budget
\$XX,XXX Delayed to out years - excluded from Budget

		ŞXX,XXX	Delayed to out years - excluded from Budget					
Potential Projects	Cost	2020	2021	2022	2023	2024	2025	Comments from
Government Owned Facilities - Buildings, Council Chambers, Community House	2,324,029							
Renovate Town Hall 2nd Floor Administrative Offices - Furniture in FY 21	372,040	372,040	?					Cost being developed for furniture
		, , , , , , , , , , , , , , , , , , , ,						
Renovate Town Hall 1st Floor Lobby Area - Paint and Flooring will be a contract amendme	23,100		23,100					
Renovate Town Hall 1st Floor Lobby Area - Amended to include doors and key fob entry of	28,889			28,889				
New Community Building - Includes Park & Rec offices and storage	1,900,000							
Land Investments	30,000							
Stallings Property - 3900 Privette Road - Prep - concrete pad	10,000	10,000						
Stallings Road Property (329 Stallings Road) - Demolition - Delayed to FY20	20,000	.,		20,000				
Downtown Property Acquisition	·			,				
Town Connectivity - Parks/Greenways/Trails	10,376,048							
Blair Mill Park	557,000							
Site Specific Plan (\$15k in budget BMP for maint/upgrades FY 20-21)	57,000		15,000	\$57,000				_
Engineering	500,000				500,000			
Blair Mill Greenway (N1)	63,000							
Engineering	63,000	\$63,000						
Construction	-		?					Cost being developed
Blair Mill Park Implementation	4,332,448							
Phase I - Wetland Boardwalk and Environmental Education Platforms	734,679							
Phase II - Park Area	1,386,622							
Phase III - Water Lab Area	2,211,146							
Central Stallings Spine - Town Hall and Municipal Park (CS-1)	3,119,025							
Engineering	275,000					275,000		
Construction	2,844,025					273,000		
08/18/18/18/19	2,0 : 1,020							
North Stallings Spine - Blair Mill Park to Stevens Mill Crossing	2,304,575							
Northern Suburban Spine	2,304,575							
Town Connectivity - Sidewalks	2,330,000							
Sidewalks:								
Lawyers Road (2A)	340,000						340,000	
Blair Mill Park to Shannamara Dr. (S-3A) - 2,600 ft Accounted for in Greenway MP (NS)	200,000							
Shannamara Dr. to Divide Dr. (S-3B) - 3,200 ft Accounted for in Greenway MP (NS)	250,000							
Divide Dr. to Greenway Ct. (S-3C) - 2,200 ft Accounted for in Greenway MP (NS)	350,000							
Chestnut Lane to Potter Road intersection (S-12) - Accounted for in Greenway MP (SS)	110,000							
Stallings Road from U.S. 74 to Stevens Mill Road (S-5) - Accounted for in Greenway MP (CS1))	460,000	·						
Smith Farm Rd. (Stallings Rd. to eoj) (S-13) - Accounted for in Greenway MP (C6)	80,000							
Campus Ridge Rd. (Old Monroe Rd. to eoj) (S-1) - Accounted for in Greenway MP (CS2)	200,000							
Lawyers Road (2B) (Buckingham to end of jurisdiction) (S-7)	340,000						340,000	
			IIP 1 of 3					

Capital Maintenance and Infrastructure Improvement Plan

Updated 6/1/2020 Adopted by Council on \$XX,XXX Costs are accounted for in Budget (already appropriated)

\$XX,XXX Estimated cost not included in Budget
\$XX,XXX Delayed to out years - excluded from Budget

Potential Projects Cost 2020 2021 2022 2023 2024 2025 Comments from Equipment 1,544,629 Computer Equipment - Repair/Replacement Plan Annually 292,000 50,000 42,000 50,000 50,000 50,000 50,000 669,539 115,000 77,000 115,000 117,875 123,842 Police Department - Fleet Repair/Replacement Plan Annually 120,822 Police Department - Lexipol policy Manual and Guardian Tracking 13,500 13,500 12,000 12,000 12,000 12.000 33,776 Police Department - Body Camera Replacement 91,748 14,493 14,493 14,493 14,493 Police Department - In-Car Camera Replacement 176,942 65,486 27,864 27,864 27,864 27,864 8.000 8.000 Public Works - Current Town Hall Beautification Public Works -HVAC Repairs/Replacement 90,000 20.000 20,000 20,000 20,000 5.000 5.000 Public Works - Smart Meter Installation - Delayed 4.900 4.900 Public Works - Kubota Mini Excavator with Trailer (net \$10k of JD tractor) 46,000 46,000 Public Works - Kubota 4WD Tractor 25.000 Public Works - Dump Trailer 5.000 5.000 7,000 7,000 Public Works - Lift for Maintenance Shop Public Works - Vehicle Replacement 50,000 50,000 Park & Rec - Privette Park Playground Equipment 30,000 30,000 Park & Rec - Single Post Pyramid Shades 20.000 20.000 Park & Rec - Farmers Market Infrastructure 15,000 15.000 6,771,810 Transportation Infrastructure Improvements: Streetscape and Signage 1,550,000 50,000 25,000 25,000 Signage - Street Sign Change Welcome to Stallings & Greenway Signage - Const Documents & Monument Gateway Signage 50,000 50,000 Highway 74 / Monroe Bypass Corridor Idlewild Corridor 400,000 Old Monroe Road Corridor 800.000 Stallings Elementary School Area 250,000 771,810 **Down Town Streetscape** Phase 1 - Curb, Gutter and Parking on Stallings Road - engineering & construction 185,180 Survey, Site, Storm Water, Curb & Gutter, Paving, Striping Phase 2 - Add Sidewalks and Streetscape - engineering & construction 178,975 Survey, Trees, Colored concrete, brick pavers, street lighting Phase 3 - Plazas and Side Parking - engineering & construction 407,655 Survey, benches, pavers, lattice brick wall, pergola & tables, plaza lighting, planters, sculpture Street Resurfacing & Sidewalk Repair - Powell Bill 2,400,000 \$ 400,000 \$ 400,000 \$ 400,000 \$ 400,000 \$ 400,000 \$ **400,000** Offsets expected revenue from Powell Bill 1,700,000 Potter Road/Pleasant Plains Intersection 1,700,000 Represents construction costs - ROW completed 350,000 350,000 Chestnut /Weddington Roundabout **Total General Government** 23,376,516 1,413,040 \$ 2,500,862 \$ 837,146 \$ 1,142,232 \$ 905,179 \$ 1,363,199 Storm Water: 2.523.995 Minor Projects 568,000 90,000 90.000 92.700 95.500 98.400 101.400

Capital Maintenance and Infrastructure Improvement Plan

Updated 6/1/2020 Costs are accounted for in Budget (already appropriated) \$XX,XXX Adopted by Council on \$XX,XXX

Estimated cost not included in Budget \$XX,XXX Delayed to out years - excluded from Budget

Potential Projects	Cost	2020	2021	2022	2023	2024	2025	Comments from
Major Projects	\$ 1,475,995	331,000	215,595	222,100	228,800	235,700	242,800	
SW Annual Line Maintenance	\$ 360,000	60,000	60,000	60,000	60,000	60,000	60,000	Perform Annually
SW Street Sweeping	\$ 120,000	\$ 20,000	\$ 20,000	\$ 20,000	\$ 20,000	\$ 20,000	\$ 20,000	Perform Annually
Total General Government and Storm Water	25,900,511	\$ 1,914,040	\$ 2,886,457	\$ 1,231,946	\$ 1,546,532	\$ 1,319,279	\$ 1,787,399	